# High-contrast high-resolution Hybrid Inverse Problems

# Guillaume Bal

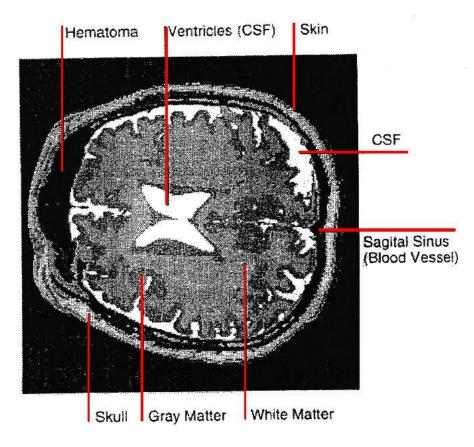
# Departments of Statistics and Mathematics and CCAM University of Chicago

guillaumebal@uchicago.edu

# Outline

- 1. Calderón problem and Coupled-Physics (Hybrid) Inverse Problems
- 2. Photo-acoustic Tomography
- 3. Elastography
- 4. Other HIP & Elliptic Theory
- 5. HIP with Large Redundancies
- 6. Qualitative properties, CGOs, Runge approximation

# **Optical Constrast in medical imaging**

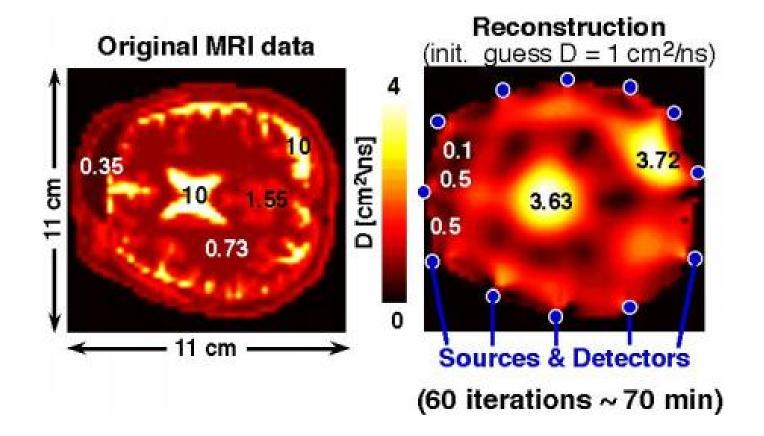


Segmented MRI data for a human brain.

#### Anatomy of a human brain based on MRI data.

Guillaume Bal

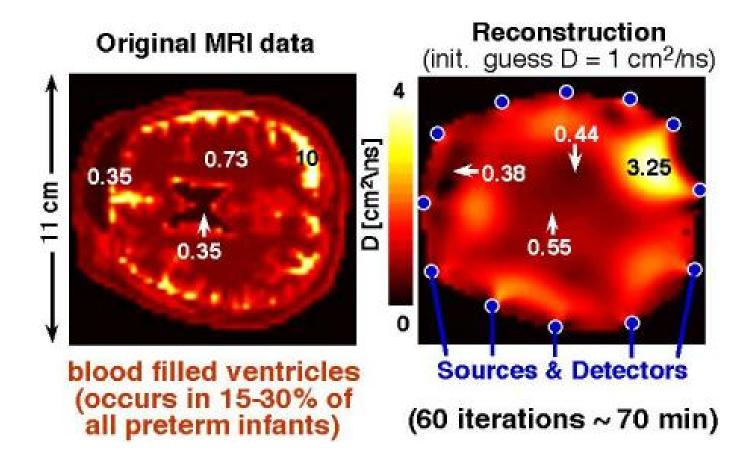
# **Optical properties of a healthy brain**



Brain with clear ventricle in neonate. (A.H.Hielscher, Columbia biomed.)

Guillaume Bal

# Scattering for blood-filled ventricle



Brain with blood-filled ventricle in neonate. (A.H. Hielscher, Columbia biomed.)

Guillaume Bal

### Mathematical model: Calderón problem

Optical Tomography (neglecting absorption to simplify) is modeled by:

 $-\nabla \cdot \gamma(x) \nabla u = 0$  in X and u = f on  $\partial X$ .

**Calderón problem**: Reconstruction of  $\gamma(x)$  from knowledge of the Dirichletto-Neumann map  $\Lambda_{\gamma}$ , where  $f \mapsto \Lambda_{\gamma} f = \gamma \nu \cdot \nabla u_{|\partial X}$  on the boundary  $\partial X$ .

The Calderón problem is **injective**:  $\Lambda_{\gamma} = \Lambda_{\tilde{\gamma}} \Longrightarrow \gamma = \tilde{\gamma}$ . [Sylvester-Uhlmann 87, Nachman 88, Brown-Uhlmann 97, Astala-Päivärinta 06, Haberman-Tataru 11].

The Calderón problem is **unstable**: The modulus of continuity is logarithmic [Alessandrini 88], which results in low resolution:

$$\|\gamma - \tilde{\gamma}\|_{\mathfrak{X}} \leq C \Big| \ln \|\Lambda_{\gamma} - \Lambda_{\tilde{\gamma}}\|_{\mathfrak{Y}} \Big|^{-\delta}.$$

Guillaume Bal

# **Complex Geometrical Optics solutions**

Injectivity of the Calderón problem is proved by showing that  $q_1 = q_2$ 

when 
$$(\Delta - q_i)u_i = 0$$
 and  $\int_X (q_1 - q_2) u_1 u_2 dx = 0.$ 

Statement on the density of products of (almost-) harmonic solutions.

CGO solutions are of the form

$$u_{\rho} = e^{\rho \cdot x} \left( 1 + \psi_{\rho}(x) \right) \qquad \rho = k + ik^{\perp} \in \mathbb{C}^n, \quad |k| = |k^{\perp}|, \ k \cdot k^{\perp} = 0.$$

Property:  $|\rho||\psi_{\rho}|$  is bounded ( $\psi_{\rho}$  is small as  $|\rho| \to \infty$ ). Choosing  $\rho_1$  and  $\rho_2$  such that  $\rho_1 + \rho_2 = i\xi \in \mathbb{R}^n$  and  $|\rho_1|, |\rho_2| \to \infty$ :

$$\lim_{|\rho_1|, |\rho_2| \to \infty} \int_X (q_1 - q_2) u_{\rho_1} u_{\rho_2} dx = \int_X (q_1 - q_2) e^{i\xi \cdot x} dx = 0.$$

However,  $|u_1|, |u_2| \sim e^{|\xi|}$  to determine  $\hat{q}(\xi)$ : the Calderón problem is a severely ill-posed inverse problem with **low resolution** capabilities.

Guillaume Bal

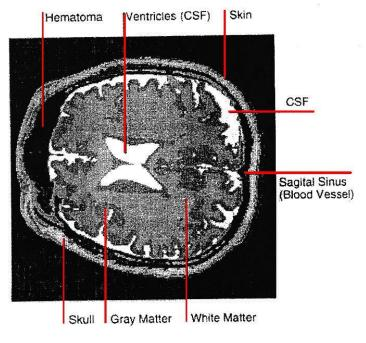
# **High resolution Ultrasound**



Ultrasound Imaging (ultrasonography) is an imaging modality that provides **high resolution**. However, it may display **low contrast** in soft tissues.

Guillaume Bal

# **High resolution MRI**



Segmented MRI data for a human brain.

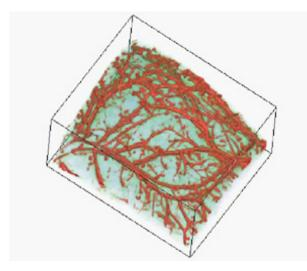
MRI also provides high resolution and may also display low contrast in soft tissues.

Guillaume Bal

# High Contrast and High Resolution

**High-contrast low-resolution** modalities: **OT**, **EIT**, **Elastography**. Based on elliptic models that do not propagate singularities (well).

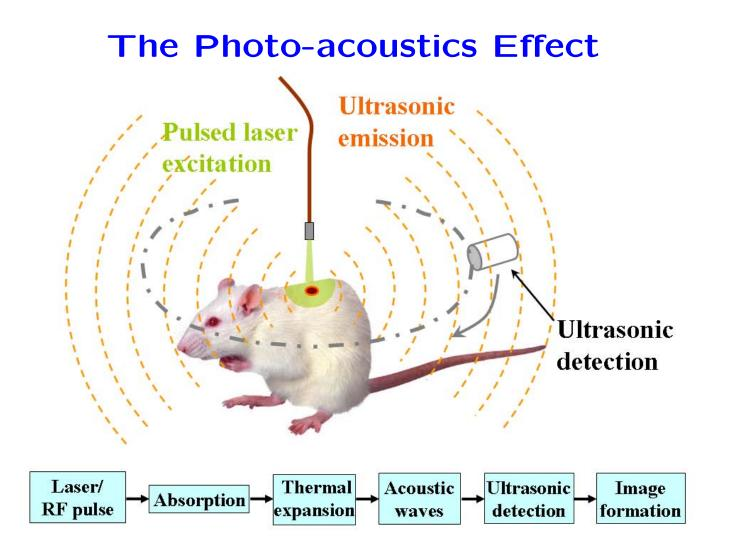
**High-resolution low-contrast** (soft tissues): M.R.I, Ultrasound, (X-ray CT). Singularities propagate: WF(data) determines WF(parameters).



High-contrast&High-resolution:Hybrid Inverse Problems (HIP):PhysicalCoupling between one modality in eachcategory.

HIP are typically Low Signal.

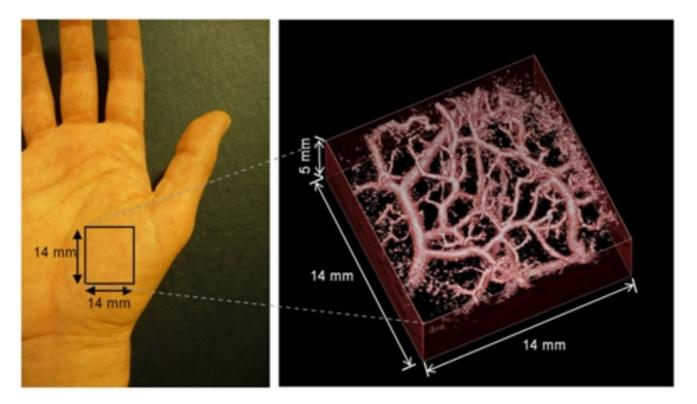
Guillaume Bal



**Coupling** between (Near-Infra-Red) Radiation and Ultrasound.

Guillaume Bal

#### **Experimental results in Photoacoustics**




Reconstruction of Ultrasound generated by Photo-Acoustic effect.

From Paul Beard's Lab, University College London, UK.

Guillaume Bal

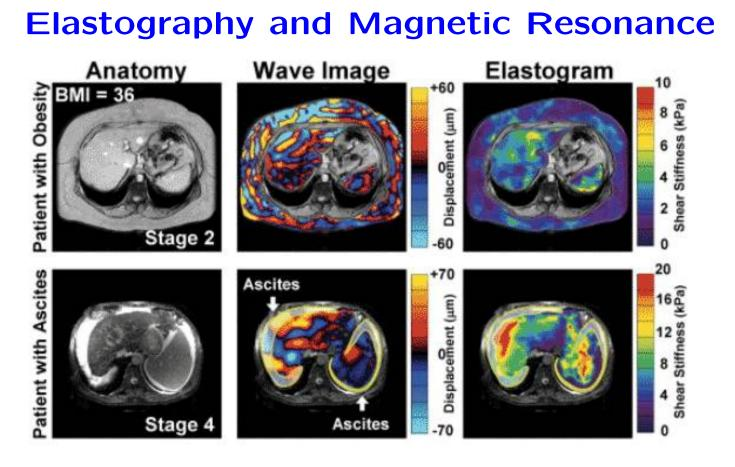
### **Experimental results in Photoacoustics**



Reconstruction of Ultrasound generated by Photo-Acoustic effect.

From Lihong Wang's Lab (Washington University)

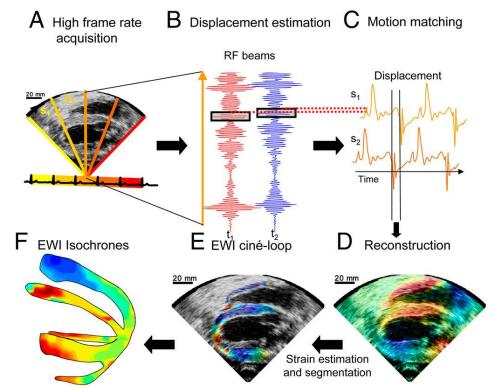
Guillaume Bal



Assessment of Hepatic Fibrosis by Liver Stiffness

**Coupling** between Elastic Waves and Magnetic Resonance Imaging From Richard L. Ehman's Lab (Mayo Clinic, Rochester, MN)

Guillaume Bal




Electromechanical Wave Imaging (EWI) of the heart

**Coupling** between Transient Elastic Waves and Ultrasound

From Elisa Konofagou's Lab (University)

Guillaume Bal

# Current Density Imaging (CDI or MREIT)

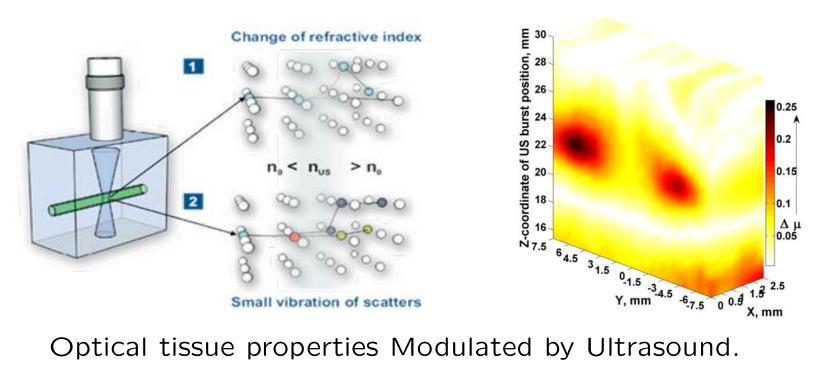


(A) An experimental setup using a cylindrical shaped phantom filled with a conductive agar/gelatine. Electrical current is passed through the gelatine using a current amplifier.
 (B) The measured results of the experiment. MRI isosurface data is shown in blue and CDI streamline data, showing the flow of electrical current, is shown in red. The black lines indicate the electrical circuit schematic and the locations of the electrodes in contact with the gelatine.

Generated current with  $H_z$  measured by MRI where  $\nabla \times H = \gamma(x)E(=:J)$ .

Guillaume Bal

#### **Ultrasound Modulation**



Optical tissue properties Modulated by Ultrasound.

**Coupling** between Optical or Electromagnetic Waves and Ultrasound From Biomedical Photonic Imaging Lab (University of Twente).

Guillaume Bal

# Hybrid inverse problems and internal functionals


- Hybrid (Multi-Physics) Inverse Problems (HIP) typically involve twosteps.
- The first step solves a high resolution inverse boundary problem, for instance by inverting Ultrasound Measurements or Magnetic Resonance Measurements.
- The *outcome* of the first step is the availability of **Internal Functionals** of the parameters of interest. HIP theory aims to address:
  - Which parameters can be uniquely determined
  - With which stability (resolution)
  - Under which illumination (boundary probing) mechanism.

# **Photo-Acoustic Tomography**

High Contrast: Optical (or Electromagnetic) properties

High Resolution : Ultrasound

Guillaume Bal



**Coupling** between (Near-Infra-Red) Radiation and Ultrasound.

Guillaume Bal

# Acoustic Modeling of PAT

**Ultrasound** propagation is modeled by:

$$\frac{1}{c_s^2} \frac{\partial^2 p}{\partial t^2} = \Delta p \text{ in } \mathbb{R}^+ \times \mathbb{R}^n; \quad p(0,x) = \Gamma(x)\sigma(x)u(x), \quad \partial_t p(0,x) = 0 \text{ in } \mathbb{R}^n,$$

with  $\Gamma$  the Grüneisen coefficient and  $\sigma$  the absorption coefficient.

The PAT measurement operator (with  $\gamma$  additional optimal parameters):

$$(\gamma(x), \sigma(x), \Gamma(x)) \mapsto \left\{ p(t, x) | t > 0, x \in \partial X \right\}$$

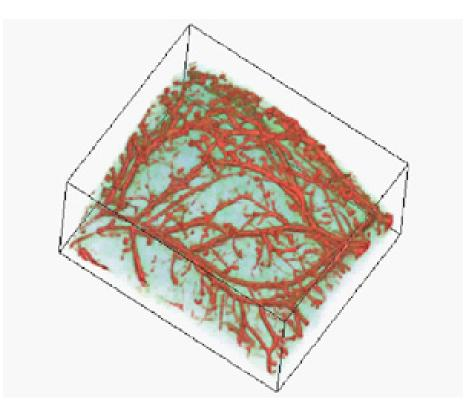
The *First Step* in PAT: reconstruct p(0, x) from data. For X = B(0, 1):

$$H(x) := p(0,x) = \frac{1}{8\pi^2} \nabla_x \cdot \int_{|y|=1} \nu(y) \left(\frac{1}{t} \frac{\partial}{\partial t} \frac{p(t,y)}{t}\right)_{t=|y-x|} dS_y.$$

Hybrid Inverse Problems

Guillaume Bal

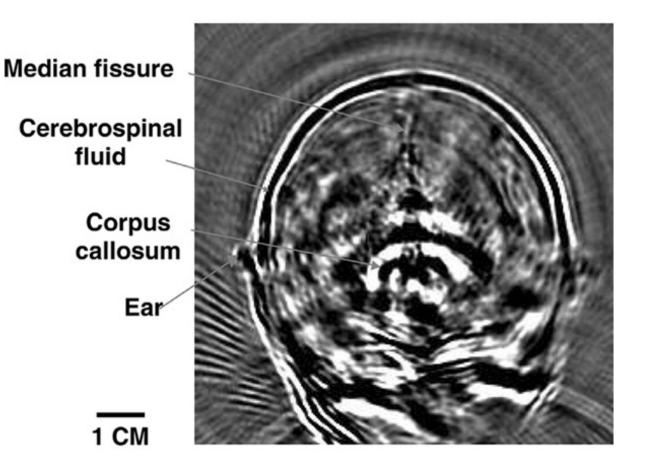
# **Experimental results in Photoacoustics**



Reconstruction of H(x). From Lihong Wang's Lab

Extensive theoretical literature by Finch, Rakesh, Patch; Kuchment, Kunyansky, Hristova, Lin; Stefanov, Uhlmann (non-constant  $c_s$ ); Scherzer et al.; Natterer.

Guillaume Bal



Artifacts caused by resonant cavity (skull) showing some outstanding problems

Guillaume Bal

### Quantitative step of PAT: light modeling

(i) Light modeling as a boundary value radiative transfer problem:

$$v \cdot \nabla_{x}u + \sigma_{t}(x)u - \int_{\mathbb{S}^{n-1}} k(x, v', v)u(x, v')dv' = 0, \qquad (x, v) \in X \times \mathbb{S}^{n-1}$$
$$u(x, v) = \phi(x, v) \qquad (x, v) \in \Gamma_{-} = \{(x, v) \in \partial X \times \mathbb{S}^{n-1}, \quad v \cdot \nu(x) < 0\},$$
for all **illuminations**  $\phi$  and consider the data acquisition operator
$$\phi(x, v) \mapsto H(x) := \Gamma(x)\sigma(x) \int_{\mathbb{S}^{n-1}} u(x, v)dv; \quad \sigma(x) = \sigma_{t}(x) - \int_{\mathbb{S}^{n-1}} k(x, v', v)dx'.$$
What is reconstructed in  $(\sigma_{t}, k)$  ( $\Gamma$  known): B. Jollivet Jugnon IP09; Ren 15.  
(ii) Light modeling in diffusive regime: **optical radiation** is modeled by:

 $-\nabla \cdot \gamma(x) \nabla u_j + \sigma(x) u_j = 0$  in X;  $u = f_j$  on  $\partial X$  Illumination, with a data acquisition operator  $f_j(x) \mapsto H(x) = \Gamma(x) \sigma(x) u_j(x)$ .

Guillaume Bal

# **QPAT** with two measurements (illuminations)

 $-\nabla \cdot \gamma(x) \nabla u_j + \sigma(x) u_j = 0$  in X,  $u_j = f_j$  on  $\partial X$ ;  $H_j(x) = \Gamma(x) \sigma(x) u_j(x)$ .

Let  $(f_1, f_2)$  providing  $(H_1, H_2)$ . Define  $\beta = H_1^2 \nabla \frac{H_2}{H_1}$ . IF:  $0 \not\equiv \beta \in W^{1,\infty}(X)$ :

**Theorem**[B.-Uhlmann 10, B.-Ren 11] (i)  $(H_1, H_2)$  uniquely determine

$$\chi(x) := \frac{\sqrt{\gamma}}{\Gamma\sigma}(x), \qquad q(x) := -\left(\frac{\Delta\sqrt{\gamma}}{\sqrt{\gamma}} + \frac{\sigma}{\gamma}\right)(x).$$

(ii)  $(H_1, H_2)$  uniquely determine the *whole* data acquisition operator:

$$f \in H^{\frac{1}{2}}(\partial X) \mapsto \mathcal{H}(f) = H \in H^{1}(X).$$

• Two well-chosen measurements suffice to reconstruct  $(\chi, q)$  and thus  $(\gamma, \sigma, \Gamma)$  up to transformations leaving  $(\chi, q)$  invariant.

• If  $\Gamma$  is known, then  $(\gamma, \sigma)$  is uniquely reconstructed.

Guillaume Bal

# Quantitative PAT, transport, and diffusion

The proof is based on the *elimination* of  $\sigma$  to get

 $-\nabla \cdot \chi^2 \Big[ H_1^2 \nabla \frac{H}{H_1} \Big] = 0 \text{ in } X, \qquad \chi \text{ known on } \partial X.$ Then we verify that  $q := -\Big(\frac{\Delta\sqrt{\gamma}}{\sqrt{\gamma}} + \frac{\sigma}{\gamma}\Big)(x) = -\frac{\Delta(\chi H_1)}{\chi H_1}.$ 

The IF ( $\beta \neq 0$ ) implies that the vector field  $\beta = H_1^2 \nabla \frac{u_2}{u_1} \neq 0$  a.e. This is a qualitative statement on the absence of (too many) critical points of elliptic solutions.

**Theorem** [B.-Ren 11] When *one* coefficient in  $(\gamma, \sigma, \Gamma)$  is known, then the other two are **uniquely** determined by the two functionals  $(H_1, H_2)$ .

Guillaume Bal

# 

**Theorem**[B.-Ren'11] When *one* coefficient in  $(\gamma, \sigma, \Gamma)$  is known, then the other two are **uniquely** determined by the two measurements  $(H_1, H_2)$ .

For instance, assuming  $\Gamma$  known, we first solve

$$-\nabla \cdot \left( \chi^2 \Big[ H_1^2 \nabla \frac{H_2}{H_1} \Big] \right) = 0 \text{ in } X, \qquad \chi^2 = h_1 \text{ on } \partial X.$$

Then, with q(x) as before, we solve the elliptic equation

$$(\Delta + q)\sqrt{\gamma} + \frac{\Gamma}{\chi} = 0$$
 in  $X$ ,  $\sqrt{\gamma} = h_2$  on  $\partial X$ .

We thus need to solve a **transport equation** and an *elliptic equation*.

Guillaume Bal

### Stability of the reconstruction ( $\[Gamma known\])$

• Case of 2 measurements:  $H = (H_1, H_2)$ . IF  $|\beta| \ge c_0 > 0$ , then [B. Uhlmann IP 10], we find that for  $k \ge 3$ :

$$\|(\gamma,\sigma)-(\tilde{\gamma},\tilde{\sigma})\|_{C^{k-1}(X)} \leq C\|H-\tilde{H}\|_{(C^{k+1}(X))^2}.$$

Using CGO solutions,  $|\beta| \ge c_0 > 0$  for  $(f_1, f_2)$  in an open set.

We thus observe a loss of two derivatives (sub-elliptic estimate).

• Case of n + 1 measurements:  $H = (H_1, \dots, H_{n+1})$ . Under appropriate assumptions [B. Uhlmann IP 10, CPAM 13], we find for  $k \ge 3$ :

$$\|\gamma - \tilde{\gamma}\|_{C^{k}(X)} + \|\sigma - \tilde{\sigma}\|_{C^{k+1}(X)} \le C \|H - \tilde{H}\|_{(C^{k+1}(X))^{n+1}}.$$

We thus observe a loss of one derivative for  $\gamma$  and none for  $\sigma$ .

Guillaume Bal

#### Why is n + 1 significantly better than 2 ?

 $-\nabla \cdot \gamma(x) \nabla u_j + \sigma(x) u_j = 0$  in X,  $u_j = f_j$  on  $\partial X$ ;  $H_j(x) = \Gamma(x) \sigma(x) u_j(x)$ .

The *elimination* of  $\sigma$  provides the transport equation

$$-\nabla \cdot [\chi^2 H_1^2] \nabla \frac{H_j}{H_1} = 0 \text{ in } X, \qquad 2 \le j \le n+1.$$

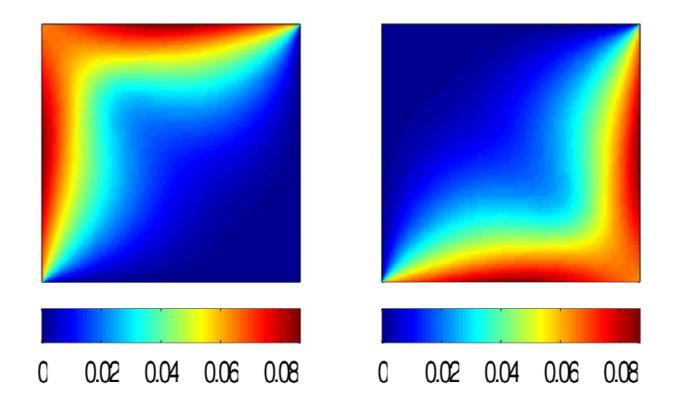
Let  $\beta_j = \nabla \frac{H_j}{H_1}$  and  $\zeta = \chi^2 H_1^2$ . We may recast the above equations as the over-determined elliptic system

$$\beta_j \cdot \nabla \zeta + (\nabla \cdot \beta_j) \zeta = 0, \quad \text{or} \quad \nabla \zeta + \theta \zeta = 0$$

if  $\{\beta_j\}_{2 \le j \le n+1}$  forms a basis of  $\mathbb{R}^n$  at each point in X for a vector  $\theta$ . A redundant (and elliptic) system of transport equations enjoys better stability properties than a single transport equation.

Guillaume Bal

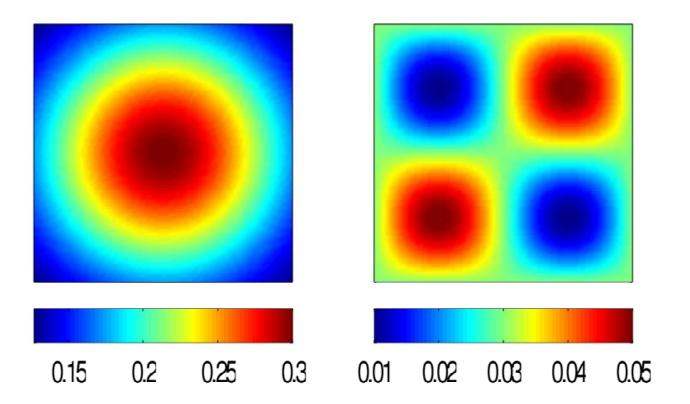
# **Reconstructions in model** $-\nabla \cdot \gamma \nabla u_j + \sigma u_j = 0$ .



Plot of Internal functionals  $H_{j=1,2}(x) = \sigma(x)u_{j=1,2}(x)$ .

Guillaume Bal

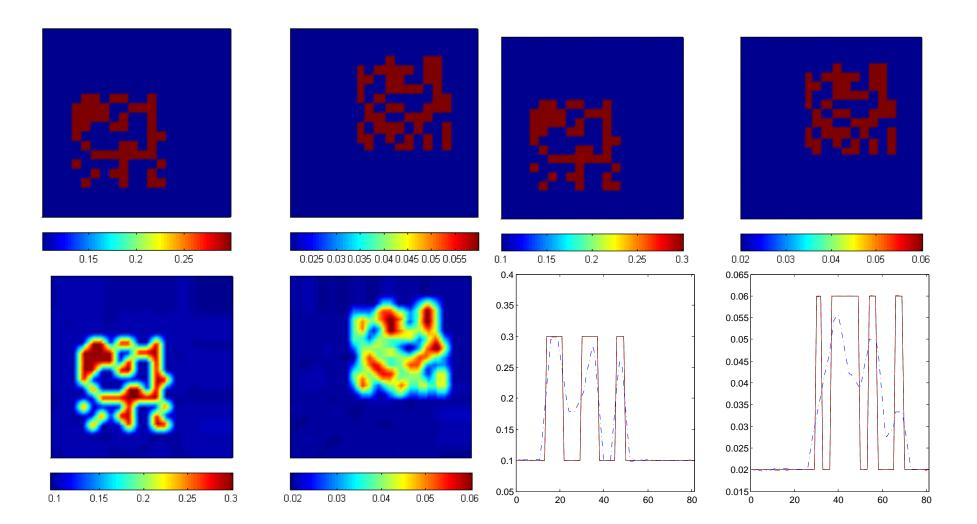
# **Explicit reconstructions** $-\nabla \cdot \gamma \nabla u_j + \sigma u_j = 0$ .



Explicit Reconstruction of  $(\gamma, \sigma)$  from functionals  $H_{j=1,2} = \sigma u_{j=1,2}$ .

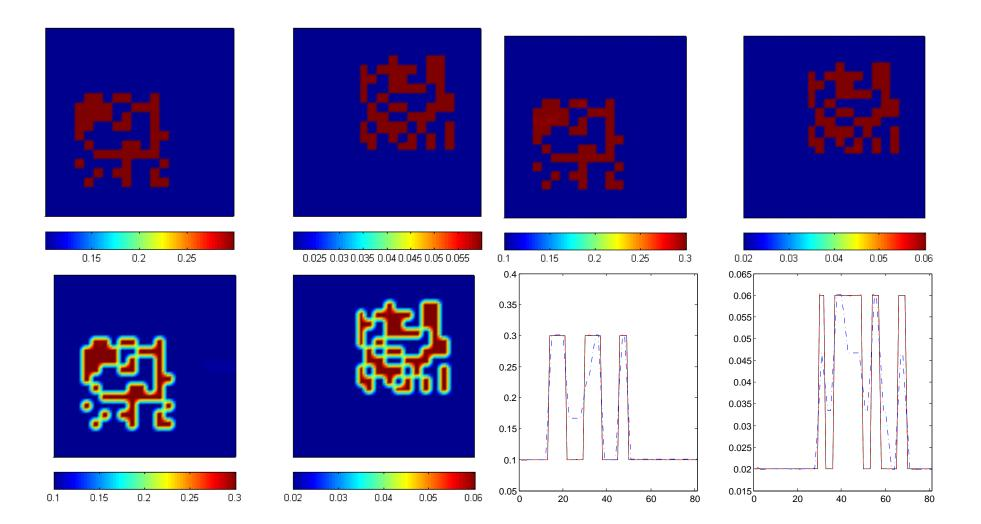
Guillaume Bal

# **QPAT** reconstructions from two illuminations



Guillaume Bal

# **QPAT** reconstructions from multiple illuminations




Guillaume Bal

# Elastography

High Contrast: Elastic properties

High Resolution Method 1: M.R.I. (Magnetic Resonance Elastography)

High Resolution Method 2: Ultrasound (Ultrasound Elastography)

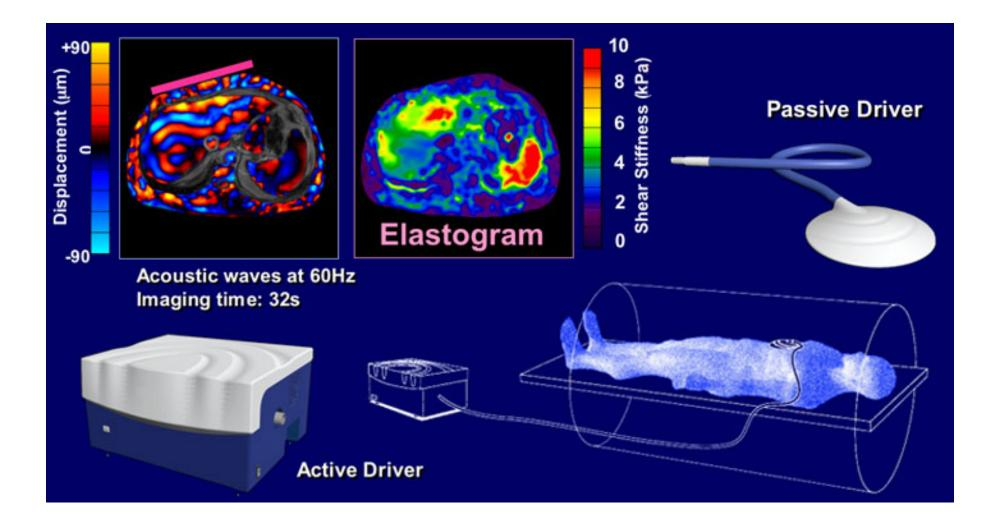


Assessment of Hepatic Fibrosis by Liver Stiffness

**Coupling** between Elastic Waves and Magnetic Resonance Imaging From Richard L. Ehman's Lab (Mayo Clinic, Rochester, MN)

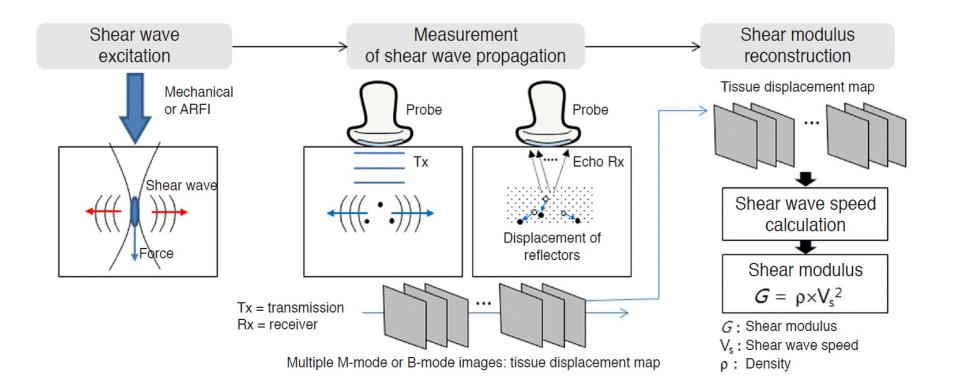
Guillaume Bal

### **Ultrasound Elastography**



Guillaume Bal

# Wave Generation, Probing & Reconstruction



#### **Physical processes**

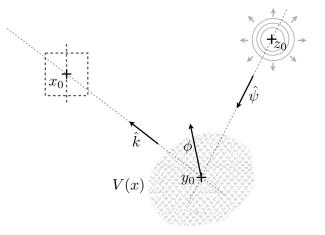
Propagating waves in body may be separated into two components.

(i) Slowly Propagating Shear Waves (m/s) Referred to as Elastic Waves

(ii) Rapidly Propagating Compressional Waves (km/s)Referred to as Sound Waves (ultrasound)

The Slowly Propagating Elastic Waves generate **displacements** that are imaged by the probing Rapidly Propagating Sound Waves. Joint works with Sébastien Imperiale and Pierre-David Létourneau.

## Triangulation and geometry of acquisition



Sound propagation in heterogeneous medium in *single scattering approximation*:

$$u(t,x) = \int_0^t \int_{\mathbb{R}^6} G(s, x-y) V(y) G(t-s, y-z) (\Delta f)(z) ds dy; \ G(t,x) = \frac{\delta(t-|x|)}{4\pi |x|}$$

Displacements of random scatterers V(x) by  $\tau(x)$ :  $V \rightarrow V(x + \tau(x))$ . Phase-space localized measurements:

$$v(t_0, x_0, k) = \int_{\mathbb{R}^n} e^{-\frac{\alpha}{2}|x - x_0|^2} e^{-ik \cdot (x - x_0)} u(t_0, x) dx.$$

Guillaume Bal

# **Asymptotic (high frequency) results**

Assume a probing wavelength  $\lambda \ll L$  the size of the domain. Then

 $v \sim \hat{V}_{y_0}(|k|\phi)(\widehat{\Delta f})(|k|\hat{\psi})$ 

and second measurement after spatial shift to

$$v_{\tau} \sim e^{i|k|\tau(y_0)\cdot\phi} \widehat{V}_{y_0}(|k|\phi)(\widehat{\Delta f})(|k|\widehat{\psi}).$$

As a consequence, we have the explicit reconstruction procedure

$$\boxed{\frac{v_{\tau}}{v} \sim e^{i|k|\tau(y_0)\cdot\phi}}$$

provides an aliased (up to  $2\pi/|k|$ ) estimate for  $\underline{\tau(y_0)} \cdot \phi$  locally at  $y_0$ .

# **Spatial Resolution**

The ratio of measurements provides an aliased version of  $\tau(x) \cdot \phi$ . Changing the source/detector geometry allows one to reconstruct *vector-valued* displacements  $\tau(x)$ .

The resolution of the method is at best of order  $\sqrt{\varepsilon}$  with  $\varepsilon = \frac{\lambda}{L}$ . Precise calculations show that the available measurements are of the form

$$v_{\varepsilon\tau} \approx C_{\varepsilon} \int e^{i|k|\phi \cdot y} e^{-\frac{\alpha\varepsilon}{2}(\phi \cdot y)^2} e^{-\varepsilon \frac{|k|^2}{2\alpha} \left( \left| \frac{(I-\hat{k} \otimes \hat{k})y}{|y_0 - x_0|} \right|^2 \right)} V_{y_0} \left( y + \tau (y_0 + \varepsilon y) \right) dy.$$

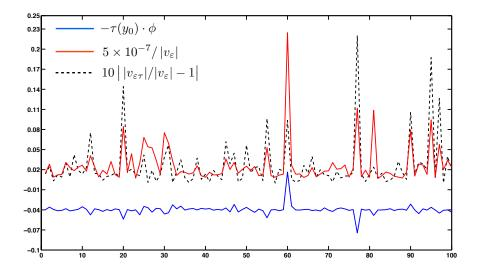
The support of this integral is roughly  $\varepsilon^{-\frac{1}{2}}$  and so we need  $|\sqrt{\varepsilon}\nabla\tau| \ll 1$  in order for the factor  $e^{i|k|\tau(y_0)\cdot\phi}$  to appear.

### **Numerical simulations**

Consider a vectorial displacement and  $y_0 = (0, -2, 0)$ .

$$\tau(y) = \frac{\varepsilon}{100} \Big( \cos(\pi y_1), 2 \cos(\pi y_1), 0 \Big), \qquad \tau(y_0) \cdot \phi = 0.04.$$

Reconstructions for several realizations of random medium are



We observe good reconstructions except when  $v_{\varepsilon}$  is too small.

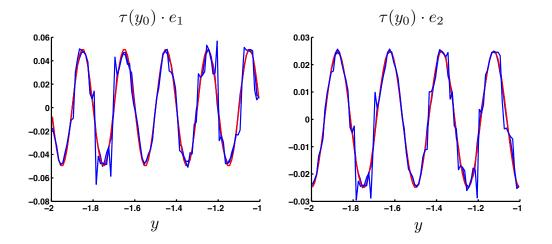
Guillaume Bal

#### **Numerical simulations**

Consider the vectorial displacement

$$\tau(y) = \frac{\varepsilon}{100} \Big( \cos(\pi y_1), 2 \cos(\pi y_1), 0 \Big).$$

Reconstruction from  $\frac{v_{\varepsilon\tau}}{v_{\varepsilon}}\sim e^{i|k|\tau(y_0)\cdot\phi}$  along a line segment



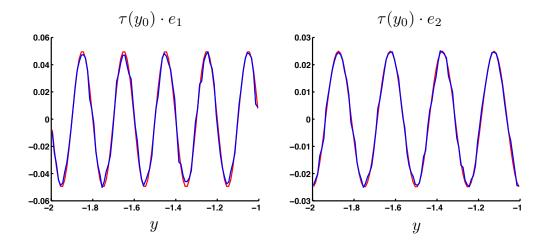
Guillaume Bal

#### **Numerical simulations**

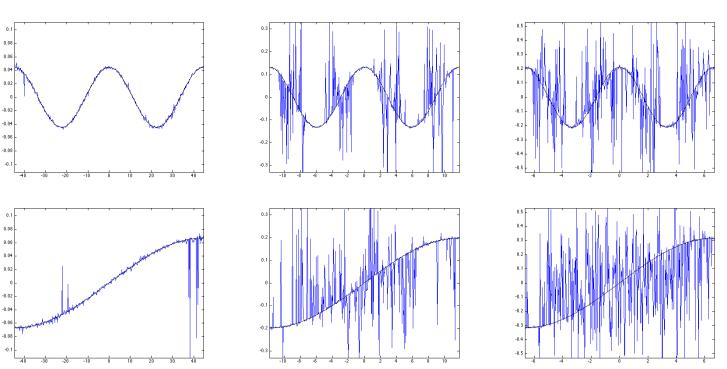
Consider the same vectorial displacement

$$\tau(y) = \frac{\varepsilon}{100} \Big( \cos(\pi y_1), 2 \cos(\pi y_1), 0 \Big).$$

Reconstruction from  $\frac{v_{\varepsilon\tau}}{v_{\varepsilon}} \sim e^{i|k|\tau(y_0)\cdot\phi}$  selecting  $|v_{\varepsilon}|$  "large".



Guillaume Bal




#### Limited resolution

Reconstruction (blue) and true value (black) of the x-displacement (top) and y-displacement (bottom) for  $\phi_1(x)$  for *decreasing*  $\epsilon = 1e^{-2}, 5e^{-2}, 1e^{-1}$  (left to right).

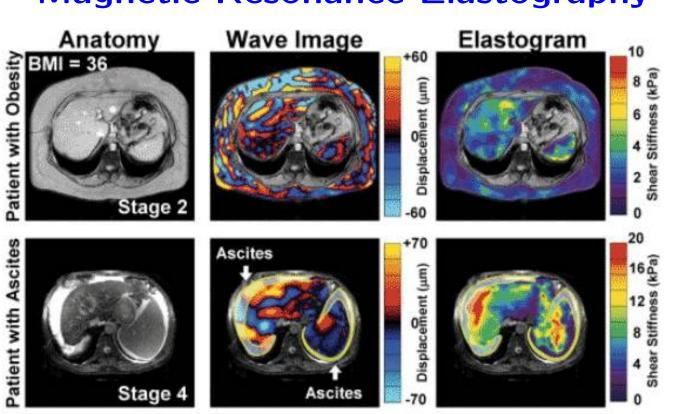
The reconstructions fail where the local variations are large.

Guillaume Bal

#### **Ultrasound Elastography**



Guillaume Bal



#### Magnetic Resonance Elastography

Assessment of Hepatic Fibrosis by Liver Stiffness

**Coupling** between Elastic Waves and Magnetic Resonance Imaging From Richard L. Ehman's Lab (Mayo Clinic, Rochester, MN)

Guillaume Bal

## Elastograms

Elastic displacements are imaged by sonic waves or magnetic resonance.

The second, quantitative, inverse problem aims to reconstruct the elastic properties of bodies from such displacements.

In elastography, displacements are solutions to systems of (linear or nonlinear) equations of elasticity.

We first consider scalar second-order equations, joint work with G. Uhlmann CPAM 2013; and anisotropic systems of elasticity, joint work with F. Monard and G. Uhlmann 2015.

#### **Reconstructions from solution measurements**

Consider a general scalar elliptic equation

 $\nabla \cdot \mathbf{a} \nabla u + \mathbf{b} \cdot \nabla u + \mathbf{c} u = 0$  in X,  $u = \mathbf{f}$  on  $\partial X$ 

with  $a, b, c, \nabla \cdot a$  of class  $C^{0,\alpha}(\bar{X})$  for  $\alpha > 0$ , complex-valued, and  $\alpha_0 |\xi|^2 \le \xi \cdot (\Re a) \xi \le \alpha_0^{-1} |\xi|^2$ . For  $\tau$  a non-vanishing function on X, define

$$a_{\tau} = \tau a, \quad b_{\tau} = \tau b - a \nabla \tau, \quad c_{\tau} = \tau c$$

and the equivalence class  $\mathfrak{c} := (a, b, c) \sim (a_{\tau}, b_{\tau}, c_{\tau})$ .

Let  $I \in \mathbb{N}^*$  and  $(f_i)_{1 \le i \le I}$  be I boundary conditions. Define  $\mathfrak{f} = (f_1, \dots, f_I)$ . The measurement operator  $\mathfrak{M}_{\mathfrak{f}}$  is

$$\mathfrak{M}_{\mathfrak{f}}: \mathfrak{c} \mapsto \mathfrak{M}_{\mathfrak{f}}(\mathfrak{c}) = (u_1, \ldots, u_I),$$

with  $H_j(x) = u_j(x)$  solution of the above elliptic problem with  $f = f_j$ .

Guillaume Bal

#### Unique reconstruction up to gauge transformation

 $\nabla \cdot \mathbf{a} \nabla u_j + \mathbf{b} \cdot \nabla u_j + \mathbf{c} u_j = 0$  in X,  $u_j = f_j$  on  $\partial X$ ,  $1 \le j \le I$ .

We assume the above elliptic equation well posed for  $\mathfrak{c} = (a, b, c)$ .

**Theorem** [B. Uhlmann CPAM 2013]. Let  $\mathfrak{c}$  and  $\tilde{\mathfrak{c}}$  be two classes of coefficients with (a, b, c) and  $\nabla \cdot a$  of class  $C^{m,\alpha}(\bar{X})$  for  $\alpha > 0$  and m = 0 or m = 1.

For I sufficiently large and an open set of boundary conditions  $\mathfrak{f} = (f_j)_{1 \le j \le I}$ , then  $\mathfrak{M}_{\mathfrak{f}}(\mathfrak{c})$  uniquely and stably determines  $\mathfrak{c}$ :

$$\begin{aligned} \|(a,b+\nabla \cdot a,c)-(\tilde{a},\tilde{b}+\nabla \cdot \tilde{a},\tilde{c})\|_{W^{m,\infty}(X)} &\leq C \|\mathfrak{M}_{\mathfrak{f}}(\mathfrak{c})-\mathfrak{M}_{\mathfrak{f}}(\tilde{\mathfrak{c}})\|_{W^{m+2,\infty}(X)},\\ \|b-\tilde{b}\|_{L^{\infty}(X)} &\leq C \|\mathfrak{M}_{\mathfrak{f}}(\mathfrak{c})-\mathfrak{M}_{\mathfrak{f}}(\tilde{\mathfrak{c}})\|_{W^{3,\infty}(X)}, \end{aligned}$$

for m = 0, 1 and for an appropriate  $(\tilde{a}, \tilde{b}, \tilde{c})$  of  $\tilde{\mathfrak{c}}$ .

### Number of internal functionals

 $\nabla \cdot a \nabla u_j + b \cdot \nabla u_j + c u_j = 0$  in X,  $u_j = f_j$  on  $\partial X$ ,  $1 \le j \le I$ . Results hold provided that # of internal functionals I is sufficiently large. When global solutions can be constructed (for instance Complex Geometric Optics solutions), then we can show that

> $I = I_n = \frac{1}{2}n(n+3)$  when *a* is a tensor  $I = I_n = n+1$  when *a* is a scalar.

In both cases, dim $(a, b, c) = I_n + 1$  so  $I_n$  is optimal # of functionals.

In the general case with a a complex-valued tensor, only local solutions may be constructed. They are controlled from  $\partial X$  by a *Runge approximation* based on a Unique Continuation principle.

## **Boundary controls**

The preceding stability estimates hold for an open set of boundary conditions  $\mathfrak{f} = (f_1, \ldots, f_I)$ . What one really requires is that the solution  $\{u_i\}$ satisfy locally linear independence constraints. More precisely, we want that in the vicinity of a point  $x_0$ , the gradients  $\{\nabla u_i\}$  and the Hessians  $\{\nabla \otimes \nabla u_i\}$  form a family of maximal rank.

This is done as follows. We construct approximate local solution  $\tilde{u}_j$  in the vicinity of  $x_0$  on  $B(x_0, r)$  for r small (think of perturbations of harmonic polynomials) that satisfy the maximal rank condition.

We then use the Runge approximation (a consequence of the unique continuation property for our elliptic equation) to obtain the (non-constructive) *existence of boundary conditions*  $\mathfrak{f}$  such that the solutions  $u_j$  (and enough of their derivatives) are sufficiently close to  $\tilde{u}_j$  and hence also satisfy the maximal rank condition. This imposes *smoothness constraints* on (a, b, c).

#### Unique reconstruction of the gauge

In some situations (as in Elastography), the gauge  $\tau$  in  $\mathfrak{c}$  can be *uniquely* and stably determined:

**Corollary** [B. Uhlmann CPAM 2013] When b = 0, then  $\mathfrak{M}_{\mathfrak{f}}(\mathfrak{c})$  uniquely determines  $(\gamma, 0, c)$ . Define  $\gamma = \tau M^0$  with  $\operatorname{Det}(M^0) = 1$ . Then we have the following stability result:

$$\|(\gamma,c)-(\tilde{\gamma},\tilde{c})\|_{L^{\infty}(X)} \leq C \|\mathfrak{M}_{\mathfrak{f}}(\mathfrak{c})-\mathfrak{M}_{\mathfrak{f}}(\tilde{\mathfrak{c}})\|_{W^{2,\infty}(X)}.$$

When  $M^0$  is *known*, then we have the *more stable* reconstruction:

$$\| au - ilde{ au}\|_{W^{1,\infty}(X)} \leq C \|\mathfrak{M}_{\mathfrak{f}}(\mathfrak{c}) - \mathfrak{M}_{\mathfrak{f}}( ilde{\mathfrak{c}})\|_{W^{2,\infty}(X)}.$$

The reconstruction of the determinant of  $\gamma$  is *more stable* than the reconstruction of the anisotropy of the possibly complex valued tensor  $\gamma$ . This has been observed numerically in different settings.

## Generalization to TE / PAT settings with b = 0

 $\nabla \cdot \mathbf{a} \nabla u_j + \mathbf{c} u_j = 0 \quad \text{in } X, \qquad u_j = f \quad \text{on } \partial X, \qquad 1 \le j \le J.$  $H_j^{UE} = u_j, \qquad H_j^{PAT} = \mathbf{\Gamma} \, \mathbf{c} \, u_j, \qquad H_j^{TAT} = \mathbf{\Gamma} \, \mathbf{\Im} \, \mathbf{c} \, u_j u_1^*.$ 

Decompose  $a = B^2 \hat{a}$  with det  $\hat{a} = 1$ . Assume J sufficiently large. Then:

$$\begin{aligned} (H_{j}^{UE})_{1 \leq j \leq J} &\Longrightarrow & (a,c) &\Longrightarrow & \text{any } H^{UE} \\ (H_{j}^{PAT})_{1 \leq j \leq J} &\Longrightarrow & \left( \hat{a}, \frac{\Gamma c}{B}, \frac{\nabla \cdot \hat{a} \nabla B}{B} + \frac{c}{B^{2}} \right) &\Longrightarrow & \text{any } H^{PAT} \\ (H_{j}^{TAT})_{1 \leq j \leq J} &\Longrightarrow & \left( \hat{a}, \Gamma \frac{\Im c}{|B|^{2}}, \frac{\nabla \cdot \hat{a} \nabla B}{B} + \frac{c}{B^{2}} \right) &\Longrightarrow & \text{any } H^{TAT} \end{aligned}$$

QPAT: When  $\Gamma$  known a priori, then (a, c) stably reconstructed.

QTAT: When a real-valued,  $\Gamma$  always (stably) reconstructed, but not  $(B, \Re c, \Im c)$ . When a = I, then  $(\Gamma, \Re c, \Im c)$  stably reconstructed.

Guillaume Bal

#### **Anisotropic Elasticity**

Consider the reconstruction of anisotropic tensor  $C = \{C_{ijkl}\}_{1 \le i,j,k,l \le 3}$  $(C_{ijkl} = C_{jikl} = C_{ijlk} = C_{klij})$  from knowledge of a finite number of displacement fields  $\{\mathbf{u}^{(j)}\}_{j \in J}$ , solutions of the linear elasticity equation

$$\nabla \cdot (C : (\nabla \mathbf{u} + (\nabla \mathbf{u})^T)) = 0$$
 (X),  $\mathbf{u}|_{\partial X} = \mathbf{g}$  (prescribed).

There are 21 unknown components.

Define  $\epsilon = \frac{1}{2}(\nabla \mathbf{u} + (\nabla \mathbf{u})^T)$ . When a sufficiently large number of  $\epsilon^{(j)}$  are known, then C can be uniquely and stably reconstructed.

#### **Assumptions of independence**

Assume the existence of 6 solutions such that for  $\Omega \subset X$ 

 $\inf_{x \in \Omega} \det_{V}(\varepsilon^{(1)}(x), \dots, \varepsilon^{(6)}(x)) \ge c_0 > 0, \quad \text{for some constant } c_0.$ 

Assume also that there exists N additional solutions  $\mathbf{u}^{6+1}, \ldots, \mathbf{u}^{6+N}$  giving rise to a family M of 3N matrices whose expressions are explicit in terms of  $\{\varepsilon^{(j)}, \partial_{\alpha}\varepsilon^{(j)}, 1 \leq \alpha \leq 3, 1 \leq j \leq 6 + N\}$  such that

 $\inf_{x \in \Omega} \sum_{M' \subset M, \ \#M'=20} \mathbb{N}(M') : \mathbb{N}(M') \ge c_1 > 0, \quad \text{for some constant } c_1,$ 

for N generalizing cross product  $\mathbb{N}(M) := \frac{1}{\det(\mathbf{m}_1, \cdots, \mathbf{m}_{21})} \begin{vmatrix} M_1 : \mathbf{m}_1 & \cdots & M_1 : \mathbf{m}_{21} \\ \vdots & \ddots & \vdots \\ M_{20} : \mathbf{m}_1 & \cdots & M_{20} : \mathbf{m}_{21} \\ \mathbf{m}_1 & \cdots & \mathbf{m}_{21} \end{vmatrix}$  for  $\mathbf{m}_1 < j < 21$  a basis of  $S_6(\mathbb{R})$ .

Guillaume Bal

#### **Reconstruction results**

**Theorem** [B. Monard Uhlmann-2015] Assuming the above assumptions hold for  $\{\mathbf{u}^{(j)}\}_{j=1}^{6+N}$  and  $\{\mathbf{u}^{'(j)}\}_{j=1}^{6+N}$  corresponding to elasticity tensors Cand C'. Then C and C' can each be uniquely reconstructed over  $\Omega$  from knowledge of their corresponding solutions, with the following stability estimate for every integer  $p \ge 0$ 

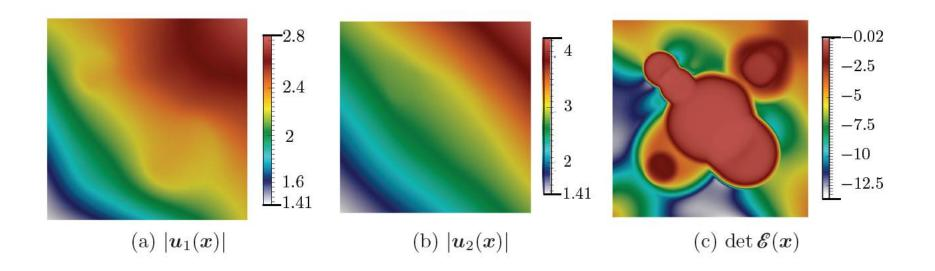
$$\|C - C'\|_{W^{p,\infty}(\Omega)} + \|\operatorname{div} C - \operatorname{div} C'\|_{W^{p,\infty}(\Omega)} \le K \sum_{j=1}^{N+6} \|\epsilon^{(j)} - \epsilon^{'(j)}\|_{W^{p+1,\infty}(\Omega)}$$

If  $C = \tau \tilde{C}$  for  $\tilde{C}$  known, then

$$\|\tau - \tau'\|_{W^{p+1,\infty}(\Omega)} \le K \sum_{j=1}^{N+6} \|\varepsilon^{(j)} - \varepsilon^{\prime(j)}\|_{W^{p+1,\infty}(\Omega)}.$$

Guillaume Bal

# 2d Reconstructions in isotropic elasticity



Amplitude and determinant of two elastic displacements  $u_1$  and  $u_2$ . This and next pictures from B. Bellis Imperiale Monard IP 2014.

Guillaume Bal

# 2d Reconstructions in isotropic elasticity

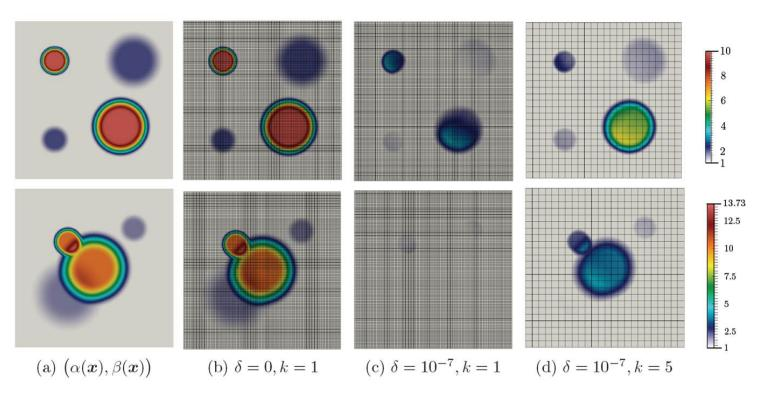


Figure 6: (a) Exact values of  $\alpha(\mathbf{x})$  (top) and  $\beta(\mathbf{x})$  (bottom); Corresponding reconstructions with (b) no noise nor regularization, (c) with noise but no regularization, (d) with noise and regularization.

Reconstruction of two Lamé parameters from displacements  $\mathbf{u}_1$  and  $\mathbf{u}_2$ .

Guillaume Bal

## 2d Reconstructions in isotropic elasticity

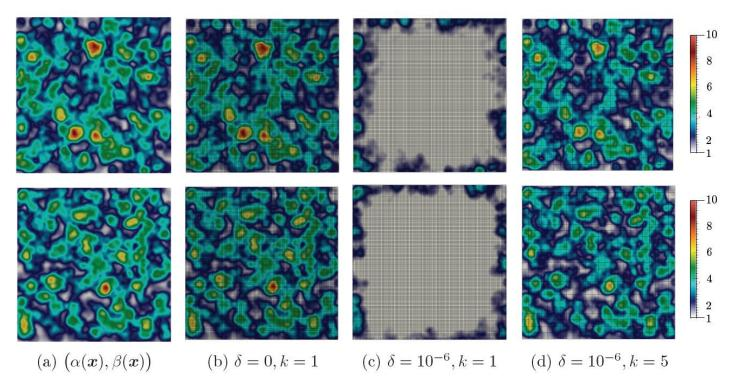


Figure 7: (a) Exact values of  $\alpha(\mathbf{x})$  (top) and  $\beta(\mathbf{x})$  (bottom); Corresponding reconstructions with (b) no noise nor regularization, (c) with noise but no regularization, (d) with noise and regularization.

Reconstruction of more heterogeneous Lamé parameters.

#### Guillaume Bal

# **Other Hybrid Inverse Problems and Elliptic Theory**

High Contrast: Electrical, Elastic, or Optical

High Resolution: MRI or Ultrasound.

## **Examples of Hybrid Inverse Problems**

• Examples of PDE models for High-contrast coefficients:

$$-\nabla \cdot \gamma(x) \nabla u + \sigma(x) u = 0 \text{ in } X, \qquad u = f \text{ on } \partial X$$
  
$$-\nabla \times \nabla \times E + n(x) k^2 E + i \sigma(x) E = 0 \text{ in } X, \qquad \nu \times E = f \text{ on } \partial X$$
  
$$-\nabla \cdot C : (\nabla u + (\nabla u)^T) = 0 \text{ in } X, \qquad u = g \text{ on } \partial X$$

• In Step 1, High-Resolution modality provides Internal functionals :

• One or several illuminations  $f = f_j$  (and thus  $H = H_j$ ) for  $1 \le j \le J$ .

Hybrid Inverse Problems

Can we find general theories for stability/uniqueness of (many) HIPs? Can we understand role of number of measurements J, of B.C.  $f_i$ ?

Consider as an example the UMT problem

$$-\nabla \cdot \gamma(x) \nabla u_1 = 0 \quad \text{in } X, \quad u_1 = f_1 \text{ on } \partial X$$
  

$$-\nabla \cdot \gamma(x) \nabla u_2 = 0 \quad \text{in } X, \quad u_2 = f_2 \text{ on } \partial X$$
  

$$H_1(x) = \gamma(x) \nabla u_1(x) \cdot \nabla u_1(x) \quad \text{in } X$$
  

$$H_2(x) = \gamma(x) \nabla u_2(x) \cdot \nabla u_2(x) \quad \text{in } X$$

Guillaume Bal

Can we find general theories for stability/uniqueness of (many) HIPs? Can we understand role of number of measurements J, of B.C.  $f_j$ ?

Consider as an example the UMT problem

$$-\nabla \cdot \gamma(x) \nabla u_1 = 0 \quad \text{in } X, \quad u_1 = f_1 \text{ on } \partial X$$
  

$$-\nabla \cdot \gamma(x) \nabla u_2 = 0 \quad \text{in } X, \quad u_2 = f_2 \text{ on } \partial X$$
  

$$\gamma(x) \nabla u_1(x) \cdot \nabla u_1(x) = H_1(x) \quad \text{in } X$$
  

$$\gamma(x) \nabla u_2(x) \cdot \nabla u_2(x) = H_2(x) \quad \text{in } X$$

Guillaume Bal

## Theoretical analyses of HIP

Can we find general theories for stability/uniqueness of (many) HIPs? Can we understand role of number of measurements J, of B.C.  $f_j$ ?

Consider an Ultrasound Modulation Tomography (UMT) problem

$$-\nabla \cdot \gamma(x) \nabla u_1 = 0 \quad \text{in } X, \quad u_1 = f_1 \text{ on } \partial X$$
  

$$-\nabla \cdot \gamma(x) \nabla u_2 = 0 \quad \text{in } X, \quad u_2 = f_2 \text{ on } \partial X$$
  

$$\gamma(x) \nabla u_1(x) \cdot \nabla u_1(x) = H_1(x) \quad \text{in } X$$
  

$$\gamma(x) \nabla u_2(x) \cdot \nabla u_2(x) = H_2(x) \quad \text{in } X.$$

The left-hand side is a **polynomial** of  $\gamma$ ,  $u_j$  and their derivatives. This forms a 4 × 3 **redundant system of nonlinear PDEs** in X.

Guillaume Bal

## Systems of coupled nonlinear equations

#### Hybrid inverse problems may be recast as the system of PDE:

$$\mathcal{F}(\gamma, \{u_j\}_{1 \le j \le J}) = \mathcal{H},\tag{1}$$

where  $\gamma$  are unknown parameters and  $u_j$  are PDE solutions.

For UMEIT, we have

$$\mathcal{F}(\gamma, \{u_j\}_{1 \le j \le J}) = \begin{pmatrix} -\nabla \cdot \gamma \nabla u_j \\ \gamma |\nabla u_j|^2 \end{pmatrix}, \qquad \mathcal{H} = \begin{pmatrix} 0 \\ H_j \end{pmatrix}, \qquad 2J - \text{ rows }.$$

(1) is a possibly redundant  $2J \times (J+m)$  system of nonlinear equations with J + m unknowns (m = 1 if  $\gamma$  is scalar).

**HIP theory** concerns uniqueness, stability, reconstruction procedures for *typically redundant (over-determined) systems* of the form (1) with appropriate boundary conditions.

Guillaume Bal

#### The 0-Laplacian with J = 1

$$-\nabla \cdot \gamma(x) \nabla u = 0,$$
  $\gamma(x) |\nabla u|^2(x) - H(x) = 0$   $u = f$  on  $\partial X.$ 

The elimination of  $\gamma$  yields the 0-Laplacian

$$-\nabla \cdot \frac{H(x)}{|\nabla u|^2} \nabla u = 0$$
 in  $X$ ,  $u = f$  on  $\partial X$ .

The above equation with Cauchy data may be transformed as

$$(I - 2\widehat{\nabla u} \otimes \widehat{\nabla u})$$
:  $\nabla^2 u + \nabla \ln H \cdot \nabla u = 0$  in  $X$ ,  $u = f$  and  $\frac{\partial u}{\partial \nu} = j$  on  $\partial X$ .

Here  $\widehat{\nabla u} = \frac{\nabla u}{|\nabla u|}$ . This is a quasilinear strictly hyperbolic equation with  $\widehat{\nabla u}(x)$  a "time-like" direction. Cauchy data generate stable solutions on "space-like" part of  $\partial X$  for the Lorentzian metric  $(I - 2\widehat{\nabla u} \otimes \widehat{\nabla u})$ .

Guillaume Bal

## **Stability on domain of influence**

Let u and  $\tilde{u}$  be two solutions of the hyperbolic equation and  $v = u - \tilde{u}$ . **IF** (appropriate) Lorentzian metric is uniformly strictly hyperbolic, then: **Theorem** [B. Anal&PDE 13]. Let  $\Sigma_1 \subset \Sigma_g$  space-like component of  $\partial X$ and  $\mathcal{O}$  **domain of influence** of  $\Sigma_1$ . For  $\theta$  distance of  $\mathcal{O}$  to boundary of domain of influence of  $\Sigma_g$ , we have the local stability result:

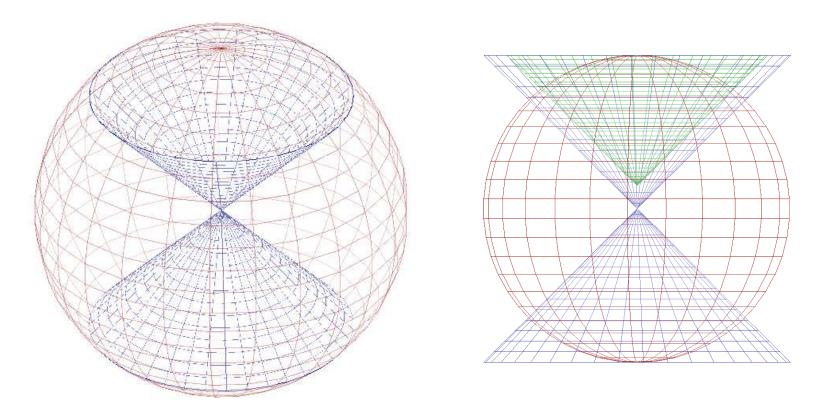
$$\int_{\mathcal{O}} |v|^2 + |\nabla v|^2 + (\gamma - \tilde{\gamma})^2 \, dx \le \frac{C}{\theta^2} \Big( \int_{\Sigma_1} |\delta f|^2 + |\delta j|^2 \, d\sigma + \int_{\mathcal{O}} |\nabla \delta H|^2 \, dx \Big),$$

where  $\gamma = \frac{H}{|\nabla u|^2}$  and  $\tilde{\gamma} = \frac{\tilde{H}}{|\nabla \tilde{u}|^2}$ . We observe the **loss of one derivative** from  $\delta H$  to  $\delta \gamma$  (sub-elliptic estimate).

Guillaume Bal

#### Hybrid Inverse Problems

# **Domain of Influence**



Domain of influence (blue) for metric  $g = I - 2e_z \otimes e_z$  on sphere (red). Null-like vectors (surface of cone) generate instabilities. Right: Sphere (red), domains of uniqueness (blue) and with controlled stability (green).

Guillaume Bal

#### **Elliptic Theory**

Consider the system

$$-\nabla \cdot \gamma(x) \nabla u_j = 0, \quad \gamma(x) |\nabla u_j|^2(x) = H_j(x), \quad u_j|_{\partial X} = f_j, \quad \mathbf{1} \le j \le J.$$

- With J = 1, the system is hyperbolic.
- With  $J \ge 2$ , the **redundant** system  $2J \times (J+1)$  may be **elliptic**.
- After *linearization*, we obtain the system:

$$\nabla \cdot \delta \gamma \nabla u_j + \nabla \cdot \gamma \nabla \delta u_j = 0$$
 (2)

$$\delta\gamma|\nabla u_j|^2 + 2\gamma\nabla u_j \cdot \nabla\delta u_j = \delta H_j.$$
(3)

With  $v = (\delta \gamma, \delta u_1, \dots, \delta u_J)$ , we recast the above system for v as

 $\mathcal{A}v := (\mathcal{P}_J + \mathcal{R}_J)v = \mathcal{S}$ 

where  $\mathcal{P}_J$  is the *principal part* and  $\mathcal{R}_J$  is lower order.

Guillaume Bal

Let us define  $F_j = \nabla u_j$ . The symbol of  $\mathcal{P}_J$ , a  $2J \times (J+1)$  system is:

$$\mathfrak{p}_{J}(x,\xi) = \begin{pmatrix} |F_{1}|^{2} & 2\gamma F_{1} \cdot i\xi & \dots & 0\\ F_{1} \cdot i\xi & -\gamma |\xi|^{2} & \dots & 0\\ \vdots & \vdots & \ddots & \vdots\\ |F_{J}|^{2} & 0 & \dots & 2\gamma F_{J} \cdot i\xi\\ F_{J} \cdot i\xi & 0 & \dots & -\gamma |\xi|^{2} \end{pmatrix}$$

• System said *elliptic* when  $\mathfrak{p}_J(x,\xi)$  maximal rank (J+1) for all  $\xi \in \mathbb{S}^{n-1}$ .

(i) Redundant concatenation of hyperbolic systems (J = 1) may be *elliptic*.

(ii)  $\mathfrak{p}_J$  elliptic **IF** we choose  $f_j$  s.t. the following qualitative statement on quadratic forms holds:  $\left\{ |\xi|^2 - 2(\widehat{F}_j \cdot \xi)^2 = 0, 1 \le j \le J \right\}$  implies  $\xi = 0$ .

For *ellipticity*, we thus want the light cones generated by the directions  $\hat{F}_j$  to intersect to  $\{0\}$ . (shown to hold for appropriate boundary conditions  $f_j$  for instance using the method of CGO solutions.)

## **Theory of Redundant elliptic systems**

#### • The system is elliptic in the sense of Douglis and Nirenberg.

Each row and column is given an index  $s_i$  and  $t_j$  and the principal term is the homogeneous differential operator of order  $s_i + t_j$ . For the above system, we choose  $s_{2k+1} = 0$ ,  $s_{2k} = 1$ ,  $t_1 = 0$ ,  $t_{k\geq 2} = 1$ .

We need boundary conditions that satisfy the Lopatinskii condition. Dirichlet conditions on δu<sub>j</sub> and no condition on δγ satisfy the LC.
Indeed, we need to show that v(z) = (δγ(z),...,δu<sub>J</sub>(z)) ≡ 0 is the only solution to δu<sub>j</sub>(0) = 0, F<sub>j</sub> · N∂<sub>z</sub>δγ + γ∂<sup>2</sup><sub>z</sub>δu<sub>j</sub> = 0, |F<sub>j</sub>|<sup>2</sup>δγ + 2γF<sub>j</sub> · N∂<sub>z</sub>δu<sub>j</sub> = 0, z > 0
vanishing as z → ∞ for N = ν(x) at x ∈ ∂X and z coordinate along -N. We observe that this is the case

if  $|F_j|^2 - 2(F_j \cdot N)^2 \neq 0$  for some j. This is the condition for joint ellipticity.

• Theory of Agmon-Douglis-Nirenberg extended to over-determined systems by Solonnikov shows that Av = S (including boundary conditions) admits a left-parametrix R so that RA = I - T with T compact.

Guillaume Bal

#### **Elliptic stability estimates**

From the ADN-Sol. theory results the **Stability estimates** 

$$\sum_{j=1}^{J+1} \|v_j\|_{H^{l+t_j}(X)} \le C \sum_{i=1}^{2J} \|S_i\|_{H^{l-s_i}(X)} + C_2 \sum_{t_j>0} \|v_j\|_{L^2(X)}.$$

For the UMEIT example  $(H_j = \gamma |\nabla u_j|^2)$ , this is:

$$\delta \gamma \|_{H^{l}(X)} + \sum_{j} \|\delta u_{j}\|_{H^{l+1}(X)} \leq C \sum_{j} \|\delta H_{j}\|_{H^{l}(X)} + C_{2} \sum_{j} \|\delta u_{j}\|_{L^{2}(X)}.$$

• No loss of derivatives from  $\delta H$  to  $\delta \gamma$ : Optimal Stability (unlike J = 1).

• We do not have injectivity of the system  $(C_2 \neq 0)$ : A can be inverted up to a finite dimensional kernel with RA Fredholm of index 0.

Guillaume Bal

#### Injectivity: Holmgren, Carleman, and Calderón

• Assume A is *elliptic* in the regular sense, i.e.,  $t_j = t$  and  $s_i = 0$ . Consider, with t = 2, the two problems

 $\mathcal{A}v = S, \quad v|_{\partial X} = 0, \quad \text{and} \quad \mathcal{A}^t \mathcal{A}v = \mathcal{A}^t S, \quad v|_{\partial X} = \partial_{\nu} v|_{\partial X} = 0.$ 

The second system is  $(J+1) \times (J+1)$ - determined even if the first one is  $2J \times (J+1)$  redundant. It provides an *explicit* reconstruction procedure. Moreover, injectivity of the second one implies injectivity of the redundant (both in X and on  $\partial X$ ) system:

 $\mathcal{A}v = 0, \quad v|_{\partial X} = \partial_{\nu}v|_{\partial X} = 0.$ 

• **Injectivity** for such a system can be proved by Holmgren's theorem when  $\mathcal{A}$  has analytic coefficients and by Carleman estimates, as obtained for systems in Calderón's theorem, for a restricted class of operators  $\mathcal{A}$ . Details in: *B. Contemp. Math. 2014*.

Guillaume Bal

#### Holmgren and local results

Holmgren's theorem used for  $\mathcal{A}$  with analytic coefficients and constant coefficient PDE theory used for  $\mathcal{A}$  on a sufficiently small domain X.

When  $\mathcal{A} = \mathcal{A}_A$  has analytic coefficients and  $\mathcal{A}_A v = 0$ , then an application of Hörmander's theorem shows that  $WF_A(v) \subset WF_A(\det(\mathcal{A}_A^t\mathcal{A}_A)v)$  so that v is analytic. With vanishing Cauchy data, v = 0 and *injectivity* follows.

This provides *genericity* for hybrid inverse problems (invertibility of linear and nonlinear IP on open, dense, set).

When the spatial domain X is small, write  $\mathcal{A} = \mathcal{A}_0 + (\mathcal{A} - \mathcal{A}_0)$  with  $\mathcal{A}_0$  the operator with coefficients frozen at x = 0. We then apply the elliptic theory for constant coefficient operators to  $\mathcal{A}_0$  and then to  $\mathcal{A}$  by perturbation on a small domain.

#### Carleman estimates and Calderón's theorem

When A is not analytic and X is not small, proving **injectivity** is *significantly more difficult* and may rely on Unique Continuation Principles.

Recalling that  $\mathcal{A} = \mathcal{P} + \mathcal{R}$  with  $\mathcal{P}$  leading term, we seek *injectivity results* depending on leading term  $\mathcal{P}$  and not  $\mathcal{R}$ . This essentially forces  $\mathfrak{p}(\xi + \tau N)$  for  $\xi \in \mathbb{S}^{n-1}$  and  $N \in \mathbb{S}^{n-1}$  to be a diagonal (diagonalized) symbol with diagonal terms that are polynomials in  $\tau$  with at most simple real roots and at most double complex roots. When these assumptions do not hold, then UCP depends on the structure of lower-order terms.

Applies to modified form of ultrasound modulation problem and systems of the form  $\begin{pmatrix} P_1 & C \\ 0 & P_2 \end{pmatrix} u = 0$  with  $P_1$  satisfying UCP,  $P_2$  elliptic with simple complex roots (saving one to control C; all operators of order m here).

Details in: *B. arXiv:1210.0265*.

## Invertibility and Local Uniqueness for Nonlinear I.P.

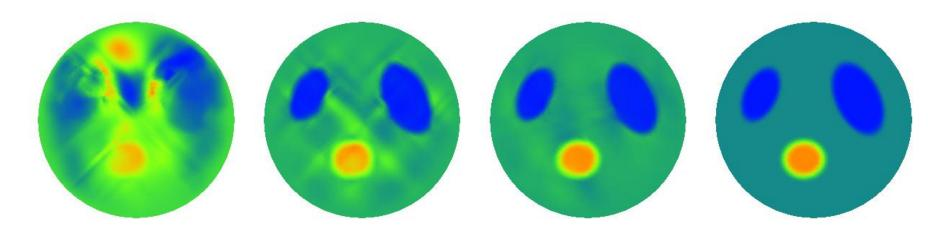
Recast original nonlinear I.P. as

$$\mathcal{F}(v_0+v) = \mathcal{H}, \qquad \mathcal{H}_0 := \mathcal{F}(v_0), \qquad A = \mathcal{F}'(v_0).$$

IF A admits a bounded left inverse  $(\mathcal{F}')^{-1}(v_0)$ , then:  $v = \mathcal{G}(v) := (\mathcal{F}')^{-1}(v_0)(\mathcal{H} - \mathcal{H}_0) - (\mathcal{F}')^{-1}(v_0)(\mathcal{F}(v_0 + v) - \mathcal{F}(v_0) - \mathcal{F}'(v_0)v).$  $\mathcal{G}(v)$  contraction when  $\mathcal{H} - \mathcal{H}_0$  small:

Local uniqueness result for nonlinear HIP.

## **UMT** reconstructions



Reconstruction (Newton iterations based on system  $\mathcal{A}^t \mathcal{A} v = \mathcal{A}^t \mathcal{S}$ ) with: (i) one *H*; (ii) two *H* without ellipticity; (iii) two *H* with ellipticity; (iv) true conductivity.

Calculations by Kristoffer Hoffmann (DTU).

Guillaume Bal

#### **Constraints for ellipticity and beyond**

- For J small, problem may (or may not) be injective with sub-elliptic estimates.
- For J larger, problem often is elliptic with optimal stability estimates.

• **Ellipticity** follows from qualitative properties of  $H_j$  and  $u_j$ , which hold for open set of boundary conditions  $\{f_j\}$  (results proved using Complex Geometric Optics (CGO) solutions or Runge approximations).

• Method successfully applied to reconstruction in UMEIT (as above), UMOT:optical parameters ( $\gamma$ ,  $\sigma$ ) (B. Moskow), Thermo-acoustic tomography (electromagnetic coefficients) (B. Zhou); Photo-acoustic tomography; see also Kuchment-Steinhauer 2012 for a similar elliptic theory for pseudo-differential operators.

• For J even larger, more redundant functionals sometimes provide invertible systems by local algebraic manipulations.

## Hybrid Problems with very-redundant information

What is to be gained by still increasing J beyond guaranteed ellipticity.

Guillaume Bal

#### Redundant Internal Functionals with large J

 $-\nabla \cdot \gamma(x) \nabla u_j = 0 X, \quad u_j = f_j \partial X, \quad H_{ij}(x) = \gamma(x) \nabla u_i \cdot \nabla u_j(x), \quad 1 \le i, j \le J.$ 

UMEIT functionals are  $H_{ij} = S_i \cdot S_j(x)$  with  $S_i(x) = \gamma^{\frac{1}{2}} \nabla u_i(x)$ . Then:

$$\nabla \cdot S_j = -\frac{1}{2}F \cdot S_j, \quad dS_j^{\flat} = \frac{1}{2}F^{\flat} \wedge S_j^{\flat}, \quad 1 \leq j \leq J, \qquad F = \nabla(\log \gamma).$$

Strategy: (i) *Eliminate* F and find closed-form equation for  $S = (S_1 | \dots | S_n)$ .

(ii) Solve a redundant system of ODEs for S.

Step (i) involves algebraic manipulations (independent at every point  $x \in X$ ).

#### Elimination and system of ODEs in UMEIT

**Lemma** [B.-Bonnetier-Monard-Triki 12; Monard-B. 12]. IF  $\inf_{x \in X} \det(S_1(x), \ldots, S_n(x)) \ge c_0 > 0$ , then with  $D(x) = \sqrt{\det H(x)}$ ,

$$F(x) = \frac{2}{Dn} \sum_{i,j=1}^{n} \left( \nabla (DH^{ij}) \cdot S_i(x) \right) S_j(x), \qquad H^{-1} = (H^{ij}).$$

Moreover,  $\nabla \otimes S_j = \sum_{i,k,l,m} H^{ik}(S_k \cdot \nabla S_j) \cdot S_l H^{lm} S_i \otimes S_m$  with

 $2(S_i \cdot \nabla S_j) \cdot S_k = S_i \cdot \nabla H_{jk} - S_j \cdot \nabla H_{ik} + S_k \cdot \nabla H_{ij} - 2F \cdot S_k H_{ij} + 2F \cdot S_j H_{ik}.$ 

• By algebraic manipulations (only), we obtain  $\nabla S = \mathcal{F}(x, S)$ .

**Theorem** [idem; Capdeboscq et al. SIIS 09 in n = 2]. There exists open set of  $f_j$  for J = n in even dimension and J = n + 1 in odd dimension such that we have the **global (elliptic) stability** result:

$$\|\gamma - \gamma'\|_{W^{1,\infty}(X)} \le C \|H - H'\|_{W^{1,\infty}(X)}.$$

Guillaume Bal

## Elimination of $F = \nabla(\log \gamma)$

Recall  $\nabla \cdot S_j = -F \cdot S_j$  and  $dS_j^{\flat} = F^{\flat} \wedge S_j^{\flat}$ . Then we introduce

$$X_{j}^{\flat} = (-1)^{n+j} \star (S_{1}^{\flat} \wedge \ldots \wedge \widehat{S}_{j}^{\flat} \wedge \ldots \wedge S_{n}^{\flat}) \quad \text{and find}$$
  
$$\nabla \cdot X_{j} = \star d \star X_{j}^{\flat} = (-1)^{j} d(S_{1}^{\flat} \wedge \ldots \wedge \widehat{S}_{j}^{\flat} \wedge \ldots \wedge S_{n}^{\flat}) = (n-1)F \cdot X_{j}.$$

Now,  $X_j \cdot S_k = \delta_{jk} \det S$  so  $X_j = DH^{ij}S_i$  with  $D = \det H^{\frac{1}{2}} = \det S$ . Thus

$$\nabla \cdot X_j = \nabla (DH^{ij}) \cdot S_i + DH^{ij} \nabla \cdot S_i = \nabla (DH^{ij}) \cdot S_i - DH^{ij} F \cdot S_i$$
  
=  $(n-1)F \cdot (DH^{ij}S_i) = (n-1)DH^{ij}F \cdot S_i.$ 

so that [B.-Bonnetier-Monard-Triki'11 & Monard-B.'11]

$$F = (H^{ij}F \cdot S_i)S_j = \frac{1}{nD} \Big(\nabla (DH^{ij}) \cdot S_i \Big)S_j.$$

This eliminates F to get a closed form equation for  $S = (S_1 | \dots | S_n)$ . Note that this requires that S form a frame (invertible matrix).

Guillaume Bal

#### System for frame S

We have  $H = S^T S$  and  $dS_j^{\flat} = F^{\flat}(S) \wedge S_j^{\flat}$ . Not needed:  $\nabla \cdot S_j = -F(S) \cdot S_j$ . Can we get  $\nabla \otimes S_j = \mathcal{F}_j(S)$  from symmetric and anti-symmetric info.? This is then a (redundant) system of ODEs.

In Euclidean geometry, the exterior derivative of one forms is

$$dS_i^{\flat}(S_j, S_k) = S_i \cdot \nabla(S_j \cdot S_k) - S_k \cdot \nabla(S_i \cdot S_k) + [S_i, S_j] \cdot S_k,$$

which gives an expression for the commutator  $[S_i, S_j] = S_i \cdot \nabla S_j - S_j \cdot \nabla S_i$ . Also standard expressions for Christoffel symbols give:

 $2(X \cdot \nabla Y) \cdot Z = X \cdot \nabla(Y \cdot Z) + Y \cdot \nabla(X \cdot Z) - Z \cdot \nabla(Y \cdot X) - Y \cdot [X, Z] - Z \cdot [Y, X] + X \cdot [Z, Y].$ Thus we find for  $\nabla \otimes S_i$  in the basis of the vectors  $S_k$ :

 $2(S_i \cdot \nabla S_j) \cdot S_k = S_i \cdot \nabla H_{jk} - S_j \cdot \nabla H_{ik} + S_k \cdot \nabla H_{ij} - 2F \cdot S_k H_{ij} + 2F \cdot S_j H_{ik}.$ 

$$\nabla \otimes S_j = \sum_{i,k,l,m} H^{ik}(S_k \cdot \nabla S_j) \cdot S_l H^{lm} S_i \otimes S_m = \mathcal{F}_j(S).$$

Guillaume Bal

#### Anisotropic conductivities and Calderón problem

Let  $\phi$  be a (sufficiently smooth) diffeomorphism of  $\mathbb{R}^n$ . Then u solves

$$\nabla \cdot (\gamma \nabla u) = 0$$

if and only if the function  $v = u \circ \phi^{-1} = \phi_{\star} u$  solves

$$\nabla' \cdot (\phi_{\star} \gamma \nabla' v) = 0, \quad \phi_{\star} \gamma(x') = \frac{1}{J_{\phi}(x)} D\phi^{t}(x) \gamma(x) \left. D\phi(x) \right|_{x = \phi^{-1}(x')}.$$

If  $\phi$  maps X to X and preserves each  $x \in \partial X$ , then the Dirichlet to Neumann map (boundary measurements) satisfies

$$\mathfrak{M}(\gamma) = \mathfrak{M}(\phi_{\star}\gamma).$$

In other words, we cannot reconstruct  $\gamma$  uniquely from  $\mathfrak{M}(\gamma)$ . In n = 2, this is the only obstruction. In  $n \ge 3$ , the same holds in the analytic case.

Guillaume Bal

#### **Reconstruction of Anisotropic coefficients**

$$\nabla \cdot \gamma \nabla u_i = 0 \ X, \quad u_i = f_i \ \partial X, \quad H_{ij} = \gamma \nabla u_i \cdot \nabla u_j, \ 1 \le i, j \le I.$$

Define  $\gamma = A^2$  and  $A = |A|\tilde{A}$  with  $det(\tilde{A}) = 1$ . Then for n = 2:

**Theorem** [Monard B. 12] The internal functionals  $H = \{H_{ij}\}_{i,j=1}^{4}$  uniquely determine the tensor  $\tilde{A}$  via explicit algebraic equations. Moreover, we have the (still-elliptic) stability estimate

$$\|\tilde{A} - \tilde{A}'\|_{L^{\infty}(X)} \le C \|H - H'\|_{W^{1,\infty}}.$$

**Theorem** [Monard B. 12] Let  $\tilde{A}$  be known. Then |A| is uniquely determined by  $\{H_{ij}\}_{1 \le i,j \le 2} \in W^{1,\infty}$ . Moreover, we have the (elliptic) estimate

$$|||A| - |A'|||_{W^{1,\infty}(X)} \le C ||H - H'||_{W^{1,\infty}}.$$

• Theory applies to higher dimensions and as we saw, to other problems. Monard-B. arXiv 1208.6029; B-Uhlmann CPAM 2013; B-Guo-Monard, 2013.

Guillaume Bal

#### Anisotropic coefficients in MR-EIT.

Consider Current Density Imaging (MR-EIT combination).

 $-\nabla \cdot \gamma(x) \nabla u_j = 0$  in X,  $u_j = f_j$  on  $\partial X$ ;  $H_j(x) = \gamma(x) \nabla u_j(x)$ ,  $1 \le j \le J$ 

Define  $\gamma = \beta \tilde{\gamma}$  with  $\beta = \det \gamma$ . Then  $\nabla \log \beta$  and  $\tilde{\gamma}$  can be reconstructed locally from algebraic manipulations of  $H_j$  provided that J is sufficiently large and  $\{H_j\}$  are "sufficiently independent".

More precisely, assume (i)  $(u_1, \ldots, u_n)$  solution in  $X_0 \subset X' \subset X \subset \mathbb{R}^n$ s.t.  $det(\nabla u_1, \ldots, \nabla u_n) \ge c_0 > 0$ ; (ii) Define

$$\nabla u_{n+k} = \sum_{i=1}^{n} \mu_k^i \nabla u_i, \quad 1 \le k \le m, \quad \mu_k^i = -\frac{\det(H_1, \dots, \widetilde{H_{n+k}}, \dots, H_n)}{\det(H_1, \dots, H_n)};$$

$$Z_k = \begin{bmatrix} Z_{k,1} & \cdots & Z_{k,n} \end{bmatrix}$$
, where  $Z_{k,i} := \nabla \mu_k^i$ ,  $1 \le k \le m$ 

and assume that span  $\{(Z_k H^T \Omega)^{sym}, \Omega \in A_n(\mathbb{R}), 1 \le k \le m\}$  has codimension one in  $S_n(\mathbb{R})$  throughout X' with  $H = [H_1| \cdots |H_n]$ .

Guillaume Bal

Then  $\tilde{\gamma}$  is uniquely determined by the constraints:

det 
$$\tilde{\gamma} = 1$$
 and  $\langle \tilde{\gamma}, (Z_k H^T \Omega)^{sym} \rangle = 0;$   $\langle A, B \rangle = \operatorname{Tr}(A^T B).$ 

Then  $\beta$  is reconstructed using

$$\nabla \log \beta = \frac{1}{D|H_1|^2} \left( |H_1|^2 \ \nabla(\tilde{\gamma}^{-1}H_1) - (H_1 \cdot H_2) \ \nabla(\tilde{\gamma}^{-1}H_2) \right) (\tilde{\gamma}H_1, \tilde{\gamma}H_2) \tilde{\gamma}^{-1}H_1 - \frac{1}{|H_1|^2} \ \nabla(\tilde{\gamma}^{-1}H_1)(\tilde{\gamma}H_1, \cdot), \qquad x \in X_0,$$

where  $D := |H_1|^2 |H_2|^2 - (H_1 \cdot H_2)^2 > c_0 \neq 0$ . This needs to be augmented with knowledge of  $\beta$  at a point  $x \in \partial X$ .

This allows us to obtain optimal estimates (consistent with elliptic estimates). The reconstructions are purely algebraic for  $\tilde{\gamma}$  and  $\nabla \log \beta$ . B.-Guo-Monard, 2013

## **Two-dimensional reconstruction**

Start with 4 boundary conditions  $(g_1, g_2, g_3, g_4)$  and current densities

$$H_i = \gamma \nabla u_i, \quad 1 \le i \le 4,$$

Assume  $|\det(\nabla u_1, \nabla u_2)| \ge c_1 > 0$ . Then

$$\nabla u_3 = \mu_1 \nabla u_1 + \mu_2 \nabla u_2 \qquad \nabla u_4 = \lambda_1 \nabla u_1 + \lambda_2 \nabla u_2,$$

where the coefficients  $(\mu_1, \mu_2)$  can be computed by Cramer's rule as

$$(\mu_1, \mu_2) = \left(\frac{\det(\nabla u_3, \nabla u_2)}{\det(\nabla u_1, \nabla u_2)}, \frac{\det(\nabla u_1, \nabla u_3)}{\det(\nabla u_1, \nabla u_2)}\right) = \left(\frac{\det(H_3, H_2)}{\det(H_1, H_2)}, \frac{\det(H_1, H_3)}{\det(H_1, H_2)}\right),$$
  
and similarly for  $(\lambda_1, \lambda_2)$ . Define the *known* matrices

$$Z_1 = [\nabla \mu_1 | \nabla \mu_2]$$
 and  $Z_2 = [\nabla \lambda_1 | \nabla \lambda_2].$ 

Define  $H = [H_1|H_2]$  and  $J = \begin{bmatrix} 0 & -1 \\ 1 & 0 \end{bmatrix}$ , we construct,

$$M_k = (Z_k H^T J)^{sym}, \quad \text{for} \quad k = 1, 2.$$

Guillaume Bal

## Reconstruction of $\beta$

Define  $\gamma = \beta \tilde{\gamma}$  with det $\tilde{\gamma} = 1$ . Curl operator is *defined* as  $J\nabla \cdot$ . Recast measurements as  $\frac{1}{\beta} \tilde{\gamma}^{-1} H_i = \nabla u_i$  for i = 1, 2 and apply curl operator:

$$\nabla \log \beta \cdot (J\tilde{\gamma}^{-1}H_i) = -J\nabla \cdot (\tilde{\gamma}^{-1}H_i).$$

Considering both j = 1, 2, simple calculations lead to

$$\nabla \log \beta = -J\tilde{\gamma}(H^{-1})^T \left( \begin{array}{c} J\nabla \cdot (\tilde{\gamma}^{-1}H_1) \\ J\nabla \cdot (\tilde{\gamma}^{-1}H_2) \end{array} \right).$$

This is an elliptic overdetermined system for  $\log \beta$  uniquely determining  $\beta$  when  $\beta(x_0)$  is known. Note  $\nabla \log \beta$  is determined point-wise from local information.

#### Reconstruction of $\tilde{\gamma}$

Recall  $\nabla u_3 = \mu_1 \nabla u_1 + \mu_2 \nabla u_2$ ,  $\nabla u_4 = \lambda_1 \nabla u_1 + \lambda_2 \nabla u_2$ , and apply  $J \nabla \cdot$  using that  $\nabla u_i = \gamma^{-1} H_i$  is curl free to get

 $\nabla \mu_1 \cdot J \tilde{\gamma}^{-1} H_1 + \nabla \mu_2 \cdot J \tilde{\gamma}^{-1} H_2 = 0, \quad \nabla \lambda_1 \cdot J \tilde{\gamma}^{-1} H_1 + \nabla \lambda_2 \cdot J \tilde{\gamma}^{-1} H_2 = 0.$ Using that  $J \tilde{\gamma}^{-1} = \tilde{\gamma} J$  (since det $\tilde{\gamma} = 1$ ), we get

$$0 = \tilde{\gamma} : Z_k H^T J = \tilde{\gamma} : (Z_k H^T J)^{sym} = \tilde{\gamma} : M_k, \quad k = 1, 2.$$

Assuming  $\{M_1, M_2\}$  are of codimension 1 in  $S_2(\mathbb{R})$ , then  $\tilde{\gamma}$  must be parallel to the matrix,

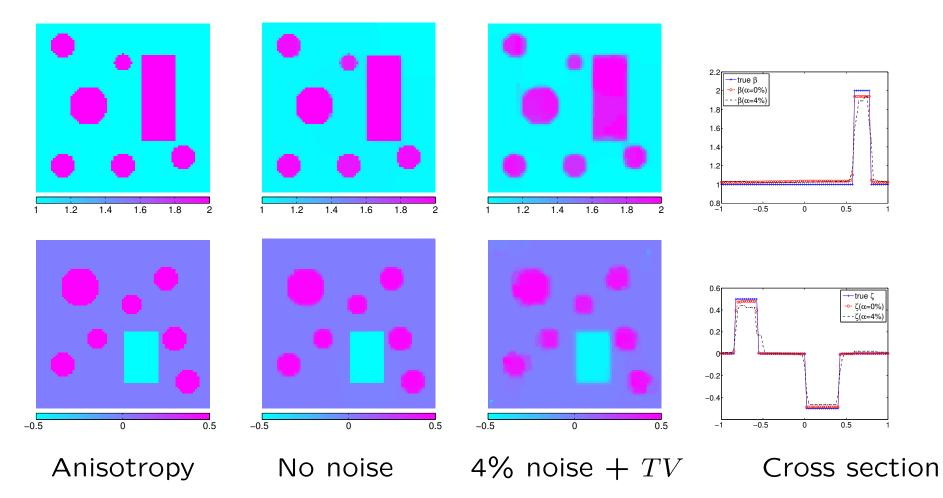
$$B = \begin{pmatrix} 2M_1^{22}M_2^{12} - 2M_1^{12}M_2^{22} & M_1^{11}M_2^{22} - M_1^{22}M_2^{11} \\ M_1^{11}M_2^{22} - M_1^{22}M_2^{11} & 2M_1^{12}M_2^{11} - 2M_1^{11}M_2^{12} \end{pmatrix}.$$

Here,  $M_k^{ij}$  denotes the ij element of the symmetric matrix  $M_k$ . Since det  $\tilde{\gamma} = 1$  and  $\tilde{\gamma}$  is positive, we obtain the explicit local reconstruction

$$\tilde{\gamma} = \operatorname{sign}(B^{11})(\det B)^{-\frac{1}{2}}B.$$

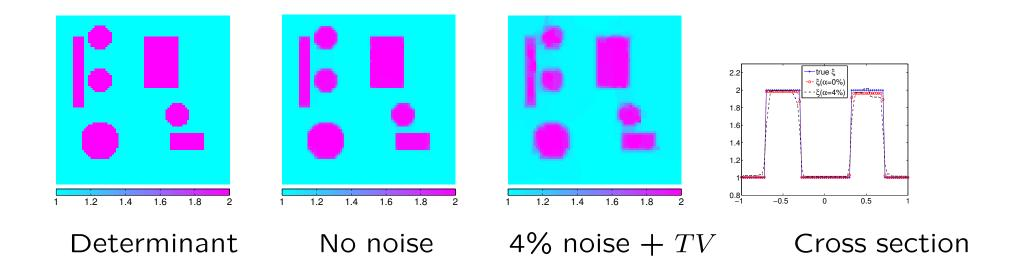
Guillaume Bal

## **Reconstructions from (4) MR-EIT data**

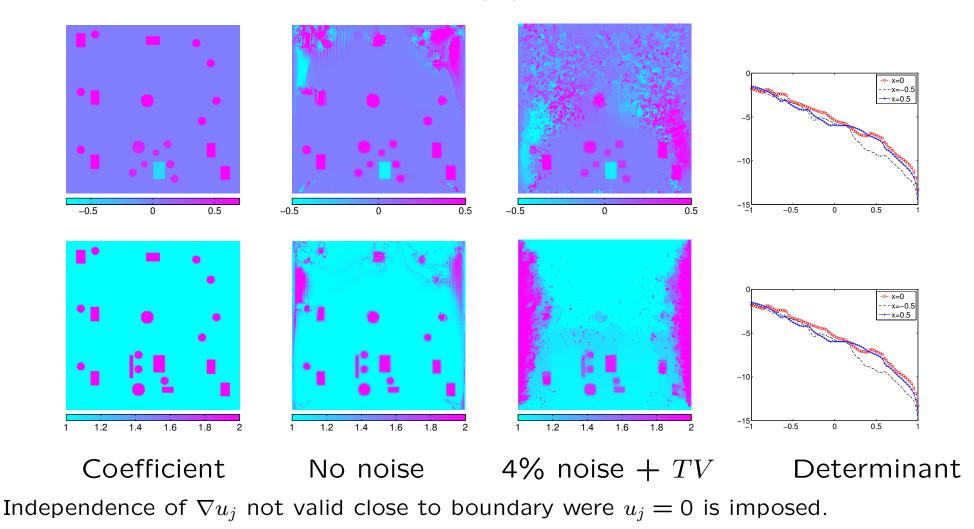


Guillaume Bal

## **Reconstructions from (4) MR-EIT data**



#### **Reconstructions from (4) bottom illuminations**



Guillaume Bal

#### **Qualitative Properties of Elliptic Solutions**

## The IFs and the CGOs

Several HIPs require to verify qualitative properties of elliptic solutions:

- the absence of critical points in Photo-acoustics and Elastography
- the hyperbolicity of a given Lorentzian metric in UMOT
- the linear independence of gradients of elliptic solutions in UMOT
- the joint ellipticity of quadratic forms in UMEIT

(i) Use **CGO** solutions whenever available: verify the property on unperturbed CGOs (for constant-coefficient equation), by continuity on perturbed CGOs, and then for close-by illuminations  $f_j$  on  $\partial X$ .

(ii) When CGO solutions are not available (anisotropic or complex valued coefficients), construct local solutions (by freezing coefficients) that satisfy such conditions. Then use UCP and the Runge approximation to control such solutions from  $\partial X$ .

When qualitative properties fail to hold, stability degrades (Alessandrini et al. QPAT)

#### Vector fields and complex geometrical optics

• Take 
$$\rho = (\rho_r + i\rho_i) \in \mathbb{C}^n$$
 with  $\rho \cdot \rho = 0$ . Then  $\Delta e^{\rho \cdot x} = 0$ . Let  $u_1 = \Re e^{\rho \cdot x}$  and  $u_2 = \Im e^{\rho \cdot x}$  so that  $\nabla u_1 = e^{\rho_r \cdot x} (\cos(\rho_i \cdot x\rho_r) - \sin(\rho_i \cdot x\rho_i))$   
and  $\nabla u_2 = e^{\rho_r \cdot x} (\sin(\rho_i \cdot x\rho_r) + \cos(\rho_i \cdot x\rho_i))$ . We thus find that  $|\nabla u_1| > 0$ ,  $|\nabla u_2| > 0$ ,  $\nabla u_1 \cdot \nabla u_2 = 0$ .

• Let 
$$u_{\rho}(x) = \gamma^{-\frac{1}{2}} e^{\rho \cdot x} (1 + \psi_{\rho}(x))$$
 solution of  $-\nabla \cdot \gamma \nabla u_{\rho} + \sigma u_{\rho} = 0$ .

**Theorem**[B.-Uhlmann 10]. For q sufficiently smooth and  $k \ge 0$ , we have

$$\|\rho\|\|\psi_{\rho}\|_{H^{\frac{n}{2}+k+\varepsilon}(X)} + \|\psi_{\rho}\|_{H^{\frac{n}{2}+k+1+\varepsilon}(X)} \le C\|q\|_{H^{\frac{n}{2}+k+\varepsilon}(X)}$$

Thus the perturbed gradient directions  $\theta_1 = \widehat{\nabla u_1}$  and  $\theta_2 = \widehat{\nabla u_2}$  still satisfy  $|\theta_1| > 0$ ,  $|\theta_2| > 0$ , and  $|\theta_1 \cdot \theta_2| \ll 1$  locally so that  $(\theta_1, \theta_2)$  are linearly independent on the bounded domain X of interest.

Guillaume Bal

# **Existence of critical points**

ARMA 2017

Joint with Giovanni Alberti and Michele Di Cristo

Guillaume Bal

#### Main Theorem

**Theorem:** Let  $X \subset \mathbb{R}^3$  be a bounded Lipschitz domain. Take  $g \in C(\partial X) \cap H^{\frac{1}{2}}(\partial X)$ . Then there exists a nonempty open set of conductivities  $\sigma \in C^{\infty}(\overline{X}), \ \sigma \geq 1/2$ , such that the solution  $u \in H^1(X)$  to

$$-\nabla \cdot \sigma \nabla u = 0$$
 in  $X$ ,  $u = g$  on  $\partial X$ 

has a critical point in X, namely  $\nabla u(x) = 0$  for some  $x \in X$  (depending on  $\sigma$ ).

In spatial dimension n = 2, it is known that the number of critical points (where  $\nabla u = 0$ ) is related to the number of oscillations of the boundary condition independently of the (positive) coefficient  $\sigma$ . The situation is thus very different in dimension  $n \ge 3$ .

#### **Generalization of Main Result**

Considering multiple boundary conditions does not guarantee the absence of critical points for at least one of the corresponding solutions. More precisely, we have the following result.

**Theorem:** Let  $X \subset \mathbb{R}^3$  be a bounded Lipschitz domain. Take  $g_1, \ldots, g_L \in C(\partial X) \cap H^{1/2}(\partial X)$ . Then there exists a nonempty open set of conductivities  $\sigma \in C^{\infty}(\overline{X})$ ,  $\sigma \geq 1/2$  such that for every  $l = 1, \ldots, L$ , the solution  $u^l \in H^1(X)$  to

$$-\nabla \cdot \sigma \nabla u^l = 0$$
 in  $X$ ,  $u^l = g_l$  on  $\partial X$ 

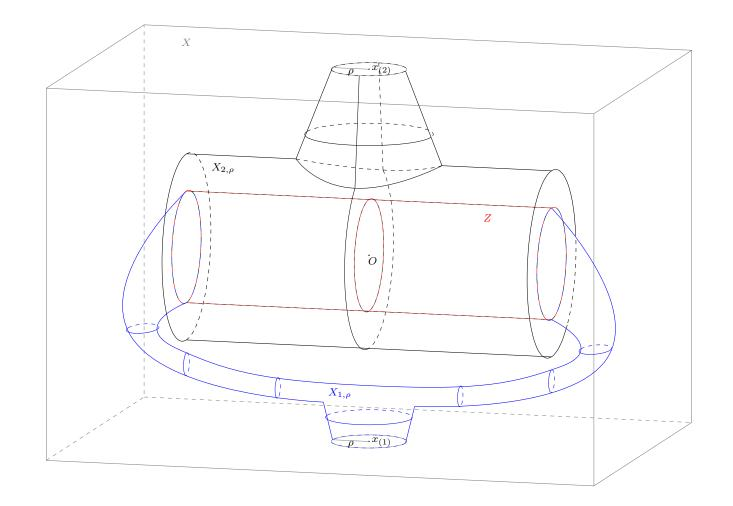
has at least one critical point in X, namely  $\nabla u^l(x^l) = 0$  for some  $x^l \in X$  (depending on  $\sigma$ ).

Guillaume Bal

#### Main Idea I

We first construct a critical point in a case where  $\sigma = +\infty$  is allowed. Let  $x_0 \equiv 0$  be a point in X and S the surface of a subdomain  $Z \subset X$  enclosing  $x_0$ . We separate S into two disjoint subsets  $S_1 \cup S_2$  such that the **harmonic solution** in Z equal to i on  $S_i$  has a **critical point** at  $x_0$ ; see figure with  $S_1$  the "circular" part of the boundary of a cylinder Z while  $S_2$  is the "flat" part of that boundary.

Consider the case when g takes at least two values, say, 1 and 2 after proper rescaling. For i = 1, 2, let now  $X^i$  be two handles (open domains) joining  $S_i$  to points  $x_{(i)}$  on  $\partial X$  where  $g(x_{(i)}) = i$ . For appropriate choices of  $S_i$ , the handles  $X^i$  may be shown not to intersect in dimension  $n \ge 3$ , whereas they clearly have to intersect in dimension n = 2. Let us now assume that  $\sigma$  is set to  $+\infty$  in both handles and equal to 1 otherwise. This forces the solution u to equal i on  $S_i$ , to be harmonic in Z, and hence to have a critical point at  $x_0$ .



We can make sense of the constructed solution as solution of a Zaremba problem: a mixed boundary value problem for the Laplacian.

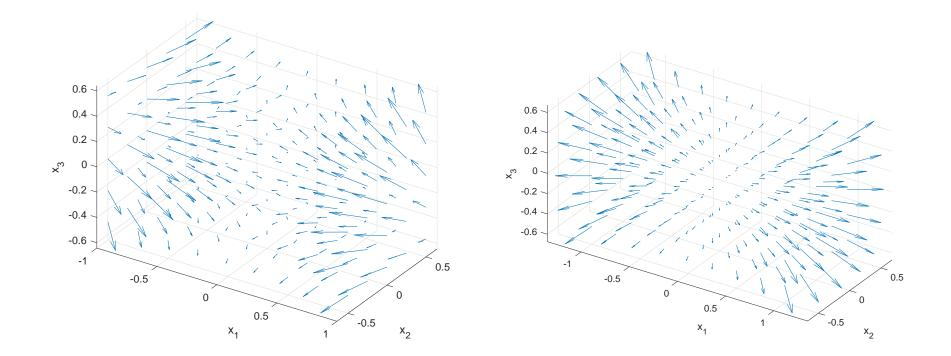
## Main Idea II

It remains to show that the topology of the vector field  $\nabla u$  is not modified in the vicinity of  $x_0$  when  $\sigma$  is replaced by a sufficiently high-contrast (and possibly smooth) conductivity.

We generalize results in [Caloz, G., Dauge, M., Peron, V.: Uniform estimates for transmission problems with high contrast in heat conduction and electromagnetism. J. Math. Anal. Appl., 2010] to handle asymptotic expansions of the solution when  $\sigma_{\eta} = \frac{1}{\eta}$  in a subdomain and  $\sigma_{\eta} = 1$  elsewhere.

Then we consider the vector field  $R \nabla u_{\eta}(x_0)$  with R = Diag(-1, 1, 1) chosen so that  $R \nabla u_0$  is 'pointing out', i.e.,  $\nu \cdot (R \nabla u_0) \ge 2\mu > 0$  on  $\partial B(0, r)$  for an appropriate r > 0.

Since  $u_{\eta}$  is close to  $u_0$ , then  $R \nabla u_{\eta}(x_0) \ge \mu > 0$  on  $\partial B(0,r)$  for  $\eta$  sufficiently small. By topological constraint (and Brouwer's fixed point), we obtain that  $\nabla u_{\eta}(x)$  for some  $x \in B(0,r)$ . QED.



#### Other boundary conditions, same results

**Theorem:** Let  $X \subset \mathbb{R}^3$  be a connected bounded Lipschitz domain. Take  $g \in C(\partial X)$  such that  $\int_{\partial X} g \, ds = 0$ . Then there exists a nonempty open set of conductivities  $\sigma \in C^{\infty}(\overline{X})$ ,  $\sigma \geq 1/2$  such that the solution  $u \in H^1(X)/\mathbb{R}$  to

 $-\nabla \cdot \sigma \nabla u = 0$  in X,  $\sigma \partial_{\nu} u = g$  on  $\partial X$ 

has a critical point in X, namely  $\nabla u(x) = 0$  for some  $x \in X$  (depending on  $\sigma$ ).

So result is obtained for Dirichlet and Neumann boundary conditions as well as for any finite number of prescribed boundary conditions. In order to avoid critical points, any finite number of prescribed choices of boundary conditions will have to be tailored for a specific class of conductivities  $\sigma$  one wishes to reconstruct in an imaging problem.

## **Conclusions for Elliptic Hybrid Inverse Problems**

- Hybrid imaging modalities provide stable inverse problems combining high resolution with high contrast (though they are Low Signal).
- They often form **systems of nonlinear PDE**, with optimal stability estimate obtained for elliptic (often redundant) systems.
- Additional redundancy may provide algebraic/explicit reconstructions.
- **Tensors** and **Complex-valued** coefficients can be reconstructed to account for *anisotropy* and *dispersion* effects.

• **CGO** solutions and <u>unique continuation properties</u> useful to show existence of *well-chosen* boundary conditions. Such BCs are necessarily somewhat dependent on the (unknown) elliptic coefficients.